

We create spaces

We produce in Poland







#### **ABOUT US**

STRONG PO	OLISH AND EUROPEAN BRAND	4
PROFESSIO	DNAL CUSTOMER SERVICE	6
FROM PRO	JECT TO REALIZATION	7
COOPERAT	ION WITH DESIGNERS	8
SHORT LEA	AD TIMES	12
ECOLOGY		14
LOCKERS AN	D BENCHES	
COMBO	MODULAR, HPL / MFC / GLASS DOORS	19
TAURUS	HPL LOCKERS	33
ARTUS	HPL LOCKERS ON PROFILES	47
LUXA	MFC LOCKERS	61
VELA	METAL BODY, METAL / HPL / MFC DOORS	73
BENCHES_		86
ADDITIONA	L OPTIONS	90
LOCKS FOR	R LOCKERS	92
SMART LOCK	ŒRS	
SMART LO	CKERS	96
CONTRACT F	URNITURE	
RECEPTION	N DESKS.	102
	ND SOFAS	
	DULAR SHELVING	
	5	
VANITY		120
TOILET CUBIC	CLES	
SOLARI	CUBICLES MADE OF HPL / MFC / SP	125
PERSEI	CUBICLES MADE OF HPL / MFC / SP	131
AQUARI	CUBICLES MADE OF HPL / MFC	137
LIFT	CUBICLES MADE OF MFC / HPL / SP	145
ALTUS	FULL-HEIGHT CUBICLES.	151
VITRAL	CUBICLES MADE OF GLASS	157
URINAL PA	RTITIONS	162
HPL BUILT-IN	S	
SHOWERS		166
VANITY TOF	PS	168
TECHNOWA	ALL WALL CLADDINGS	171
COLORS		173
CONTACT		178

# Strong Polish and European brand

#### About us

With passion and commitment, we have transformed a small family business into a leading European provider of equipment for investments. We can proudly say that the products we offer, which are designed and manufactured in Poland, are highly regarded in the most prestigious facilities worldwide.

We back the expertise of our professional team with the latest design and production technologies, which allows us to shape our company and deliver over 2600 projects annually.

Today ALSANIT is recognized on the market as a brand appreciated primarily for the exceptional quality and innovative design of offered products.

Our company continues to grow and deliver products that meet the highest standards, which makes us a trusted partner for customers globally.

#### **ALSANIT IN NUMBERS:**

20+

20 years of experience

25+

sales to over 25 countries

2600+

2600 projects annually

8000 +

sqm of ALSANIT's hall space

40000+

doors produced annually

#### Mission

Our mission is to deliver the highest quality products designed for investment equipment. We aim to be a company whose products are confidently recommended and utilized worldwide.

#### Vision

We strive to set trends and participate in shaping the spaces of newly built facilities. Our products are designed to prioritize the users, ensuring they best meet their needs.





#### **ALSANIT - WE CREATE SPACES**



#### Our values:



#### Competences

We serve you with the knowledge and experience gained through the execution of various projects. We know how to assist our clients.



It is primarily manifested in the individual approach to each client. Our goal is to provide the best possible response to every inquiry. Creative thinking is also the foundation for creating new product lines and accessories.



#### Order

High service standards, as well as a perfect organization of the production process at ALSANIT, are indispensable norms for maintaining a high position in the market, which requires punctuality and efficiency in order fulfillment.



#### Cooperation

We prioritize cooperation, both internally among employees and externally with suppliers and clients. We ensure that clients receive support from the first contact through offer and during installation. We appreciate loyal customers by offering them participation in partnership programs.



#### Reliability

Understood as punctuality, high quality of delivered products, and very good relationships with clients. Reliability is a particularly important value that we manage to achieve thanks to order and cooperation. Reliability guarantees customer satisfaction both with products and services provided.

## Professional customer service



#### We explore the needs of your business

Each project is supervised by an individual coordinator who not only advises on the appropriate selection of materials and construction regulations but also ensures that everything runs smoothly and according to plan.

For us, the greatest reward is the success and satisfaction of our clients. By working with us, you receive not only a product but also a business partner.



## High quality at an attractive price

By focusing on quality, we are mindful of the importance of being competitively priced. We invite you to submit your inquiries.



#### Short lead times

Timely and comprehensive service – from delivery to installation, allowing you to focus on other aspects of your business.



## Dedicated customer service representative

Offers prepared within 48 hours, technical advice, and full information regarding the progress of the order.



#### Project support

A qualified team of designers capable of creating visualizations to support project implementations.

# OUR PRODUCTS HAVE BEEN CHOSEN BY:

































































# From project to realization



## Products tailored to the needs of each investment

Thanks to advanced technological capabilities and deep material knowledge, we offer a wide range of solutions for every investment. Basing on our experience, we select products that perfectly fit various facilities. With us, you have the opportunity to benefit from a comprehensive offer and enjoy the convenience of working with a single supplier - ALSANIT.

#### Tested solutions

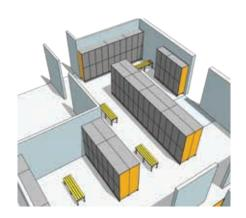
We test our products and conduct regular quality assessments to ensure their highest quality. The provided warranty is a specific commitment, supported by the necessary approvals and certificates of our products. The certifications and approvals held by ALSANIT are recognized internationally.

#### With users in mind

We understand that the most important aspect in our industry is the human. Our solutions are based on analyzing the needs of users and observing their interactions with the provided products. Each project is a source of knowledge and insights for us. Based on this, we continually improve and expand our offer.



Technical consulting and offer



A team of experienced designers



The shortest delivery and installation times



Modern machinery park





# Cooperation with designers



#### Manager for cooperation with designers

We collaborate with designers to provide them with the necessary tools and materials to realize their design visions. Our dedicated representative will provide all the information and discuss the details of cooperation. If you are interested in our resources, such as drawings or descriptions, we encourage you to contact us.

# contact us projekty@alsanit.pl +48 728 881 841

We know that behind every successful project lies great cooperation. Our manager will help unleash the full potential in your projects and ensure the delivery of the necessary technical documentation for ALSANIT products.

#### Benefits of cooperation:



#### 3D models library

We offer free design libraries, such as BIM, CAD, and SketchUp, containing models of our products.



#### **Material samples**

We have prepared samples of the materials used in our products.



#### **Technical documentation**

We provide comprehensive technical documentation, precise visualizations, and also customize products to individual needs.



## One supplier of many products

We understand the requirements of architects, which is why we have such a comprehensive offer. We deliver products on time and ensure high-quality execution.



## Access to informational materials

Easy access to product catalogs, technical specifications, and drawing libraries.



#### Certificates

Our products hold international certifications:

TÜV – lockers,

CE - cubicles.



# OUR PRODUCTS HAVE BEEN INSTALLED IN FACILITIES DESIGNED BY:



Mercury Tower, Malta **Zaha Hadid Architects** 



VARSO Tower, Warsaw Foster and Partners



Hilton Hotel, Rome **THDP** 



Dublin Airport

Desmond FitzGerald

Zurich Airport

Zurich Airport **Grimshaw** 



Skyliner, Warsaw **APA Wojciechowski** 



# Innovative products and production methods

## Quality assurance through patents and certifications

Our products are backed not only by experience and professionalism but also by specific certifications and attestations, confirming their quality and safety. We hold necessary hygiene certificates, European Technical Assessments, and CE certificates issued by the renowned Institute of Building Technology and TÜV certificate.

We continuously strive for innovation. We independently develop and manufacture fittings and accessories for our products. We are proud to have designed a unique hinge that is now used in all our locker systems.

Our spirit of innovation is underscored by our patents and protected designs. Among them, it's worth mentioning:

- The revolutionary SAFE FINGERS system, enhancing comfort and safety of use.
- Innovative set of profiles for locker production, providing unlimited configuration possibilities.
- Modern system of metal modular lockers, combining aesthetics with functionality.
- Our proprietary ALSANIT hinges, which are the epitome of durability and reliability.

Each of our innovations is a response to market needs and a pursuit of excellence.





#### In-house carpentry workshop

- Automatic sheet warehouse with a capacity of 30,000m2,
- 4 CNC machining centers,
- 2 edgebanders using hot-air technology (glue-free).





In-house metal sheet processing line

- · Automated sheet metal cutting line,
- 2 robotic CNC bending presses,
- · welding stations.





#### In-house machining department

- 2 CNC lathes with automatic loading system,
- double-table CNC milling center,
- · automaited saws,
- CNC profile center,
- 3 eccentric presses.





## Production management application

We have developed and implemented an innovative workflow system, which ensures efficient and fast order fulfillment.













#### In-house painting line

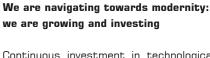
Highly efficient fully automated paint line with automatic paint applicators.





#### In-house assembly department

A properly executed installation by experienced teams is the finishing touch to completing the project perfectly.



Continuous investment in technological development and modernization of the production process is key to ALSANIT's success. Our modern machinery park is the foundation upon which we build efficiency and the ability to adapt to the individual needs of the customer.

Thanks to advanced technology, custom products have become commonplace for us, and their realization is done while maintaining the highest quality standards. Furthermore, the innovation of our machinery park allows for the streamlining of production processes, resulting in the quick fulfillment of orders, even the most specific ones.

We proudly observe how our determination to strive for excellence translates into products that meet both current and future market needs. Our readiness for continuous improvement ensures that ALSANIT will remain at the forefront of the industry, offering solutions that meet the expectations of even the most demanding customers.





#### In-house design department


For business clients, we provide visualizations included in the project price.





#### In-house engineering department

A team of experienced engineers capable of executing the most ambitious projects.



7

standard production lead time for orders below 10 doors

10

standard production lead time for orders - approximately 10-20 doors

14+

for larger projects, the time is determined individually

#### Masters of process optimization

What sets us apart is not only our short lead times, but the entire integrated process of operation. Through closely monitoring each stage of production, automation, and eliminating unnecessary factors, we have achieved a level of efficiency that is difficult to beat.

As one of the few companies in the industry, we have automated warehouses for resources such as HPL boards, MFC boards, and accessories.

By having necessary materials in stock, we can fulfill orders without the risk of delays from subcontractors. This allows us to react promptly to customer needs and deliver products exactly when they are needed, adhering to the philosophy of JUST IN TIME delivery.

#### The future is us

In today's world, advanced technology and an experienced team are just the beginning. The secret to competitive advantage is the ability to integrate these two elements into a harmonious whole.

What sets ALSANIT apart from other companies is our innovative approach based on network-centric solutions. In practice, this means that information entered once is shared in real-time across various workstations. This accelerates processes, minimizes the risk of errors, and ensures consistency at every stage of operation.

At ALSANIT, we don't wait for the future - we create it.



#### **ALSANIT MANAGER**

The ALSANIT MANAGER application is the digital essence of efficiency. It revolutionizes the way your order is processed. Designed and created internally by our IT team, it is evidence of our commitment to the latest technologies.

All our machines and workstations are integrated with an advanced information circulation system. The heart of this system is ALSANIT MANAGER, which provides us with real-time data at every stage of production.

This digital transparency guarantees us and our clients full awareness of the progress in project execution. This makes us not just a manufacturing company; we are pioneers in implementing modern IT solutions.

#### **Delivery without compromise**

At ALSANIT, we place great emphasis on the comfort of our customers. That's why we offer "door-to-door" delivery. This ensures that ordered products will arrive safely and intact to any location.

We strive to tailor each delivery precisely to the needs and expectations of our partners. For those who prefer their own transportation, we have prepared the option of personal pickup. Simply contact our logistics department in advance to arrange a convenient pick up time.

#### Full comfort of assembly service

At ALSANIT, we prioritize comprehensive services. In addition to delivering top-quality products, we also offer optional installation carried out by our authorized teams.

Our installation teams, equipped with specialized knowledge and practical experience, ensure precise and reliable service. This provides you with the assurance that ALSANIT products will be installed according to the highest industry standards.

## **Ecology**

#### We respect nature in every action

ALSANIT is not just a business but also a responsible participant in the ecosystem. Understanding the importance of sustainable development runs through our entire operation - from product design to implementation. We don't limit ourselves to maintaining the environment around our company in a 'green' state. At every step, we prioritize the use of ecological materials and environmentally friendly technologies.

Our commitment to environmental protection is not a one-time effort. We systematically expand our knowledge in the field of eco-design, while also promoting an ecological approach among our clients. An example of our pro-environmental attitude is the implementation of solutions based on photovoltaic energy, which contributes significantly to reducing  $\mathrm{CO^2}$  emissions. We strive to become a role model in terms of ecological business practices.

## We develop while caring for the environment

In our business strategy, we emphasize sustainable management and the best use of available resources. This approach is not only our choice but also our obligation to future generations.

We take pride in using materials that hold prestigious certifications such as FSC, PEFC, and GREENGUARD, indicating their minimal environmental impact. However, our innovation doesn't stop at materials.

The modern technologies we introduce into our production process ensure not only excellent product quality but also low energy consumption of our machinery.

By producing key components like fittings and accessories in-house, we significantly reduce our company's carbon footprint. But our eco-friendly efforts don't end there. The Sustainable Supplier certificate we possess underscores our commitment to responsible waste management - from creation to safe disposal. We act with ecological balance in mind, delivering products of the highest quality.

#### Three words of great significance

The principle of REUSE, RECYCLE, REDUCE has been accompanying ALSANIT since its inception.

REUSE - All our actions strive to maximize the use of materials generated during the production and cutting of our products.

RECYCLE - By avoiding the waste of potentially useful materials and reducing the consumption of available resources, we significantly reduce energy consumption, air pollution, and water pollution. Post-production waste, if it cannot be reused, is sorted and sent for specialized disposal.

REDUCE - The company's policy focuses on saving materials and, consequently, in the long term, reducing emissions.

ALSANIT places great emphasis on ecologically sustainable design of its products and the innovation of applied solutions. ALSANIT lockers, based on modular construction of the bodies, can be supplemented with accessories or have their configuration changed even after delivery to the customer. In this way, we significantly extend the product's lifecycle and truly reduce the amount of waste. This is how we believe true ecology should look like.

















# LOCKERS AND BENCHES

When designing our lockers, we innovate to ensure our products set new trends and stay one step ahead of the competition.



# Our patented modular locker system is one of the best in the world.

The COMBO lockers are the result of years of experience and creativity. They retain the lightweight metal body while the modular design significantly enhances their durability and allows for flexibility in terms of shape and color.







# COMBO modular, hpl / mfc / glass doors

#### **Body:**

METAL - powder-coated galvanized steel

#### Doors:

**HPL** - High pressure laminate **MFC** - Laminated Chipboard **GLASS** - Tempered glass



page 96 →



Patent P.434877 (lockers) Protected design WP.30407 (hinge)

#### **Description:**

The COMBO lockers combine the best features of products available on the market. They have the lightness typical of metal bodies, while the doors, being the most exposed to wear, are made of durable materials.

The locker bodies are always made of galvanized steel, coated with powder paint. The doors use materials available in various decors and structures, allowing for the creation of unique designs.

Thanks to the patented modular construction, the possibilities for locker applications are practically limitless. The body can be customized even after delivery to the destination. Changes to the interior equipment, dimensions, opening direction, and even door material are possible.

Combining durability with elegance and competitive pricing - COMBO lockers are, in our opinion, the perfect choice.



only Torx screws are used



fully assembled product



the possibility of custom built



easy to clean





reddot winner 2025



Quality confirmed by certificates



Flexibility for changes at any time



Even gaps between the doors



Frontlaying doors

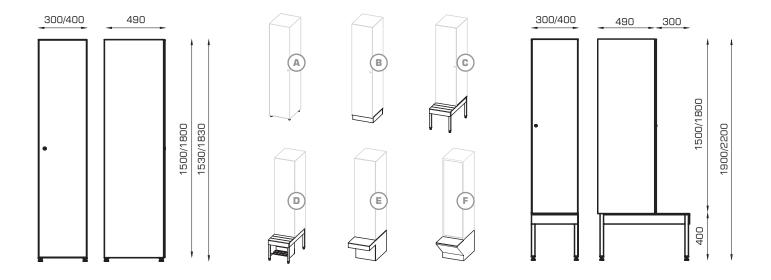


Eco-design according to the concept of REUSE

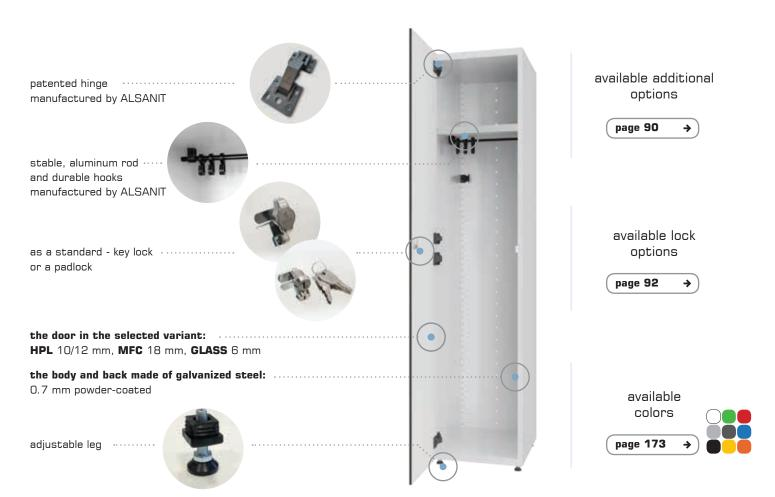



#### Standard dimensions

#### **B**ase options



#### Standard equipment







AVAILABLE COLOR OPTIONS: PAGE 173

**COLOR OPTIONS** 





Doors available in:





DIMENSIONS

EQUIPMENT









PRODUCT CODE	CD-15312-01	CD-15412-01	CD-15322-01	CD-15422-01	CD-15332-01	CD-15432-01	CD-15342-01	-
HEIGHT	1500	1500	1500	1500	1500	1500	1500	-
PRODUCT CODE	CD-18312-01	CD-18412-01	CD-18322-01	CD-18422-01	CD-18332-01	CD-18432-01	CD-18342-01	-
HEIGHT	1800	1800	1800	1800	1800	1800	1800	-
OVERALL WIDTH	300	400	600	800	900	1200	1200	-
COLUMN WIDTH	1X300	1X400	2X300	2X400	3X300	3X400	4X300	-
DEPTH	490	490	490	490	490	490	490	-
LEGS HEIGHT 30	<b>~</b>	_						
SHELF	<b>~</b>	~	~	~	~	~	<b>~</b>	-
BAR WITH HOOKS	~	~	~	~	~	~	<b>~</b>	-
CLOTHING HOOK	~	~	~	~	~	~	~	-
KEY LOCK	~	~	~	~	~	~	~	-

+ ADDITIONAL OPTIONS
COLOR OPTIONS

PADLOCK LOCK

AVAILABLE TYPES OF LOCKS: PAGE 92

AVAILABLE ADDITIONAL OPTIONS: PAGE 90

AVAILABLE COLOR OPTIONS: PAGE 173

# COMBO modular, hpl / mfc / glass doors

#### Three-level lockers 300/400 600/800 900/1200 1200/-Doors available in: HPL GLASS STANDARD VERSION PRODUCT CODE CD-15313-00 CD-15413-00 CD-15323-00 CD-15423-00 CD-15333-00 CD-15433-00 CD-15343-00 HEIGHT 1500 1500 1500 1500 1500 1500 1500 DIMENSIONS PRODUCT CODE CD-18313-00 CD-18413-00 CD-18323-00 CD-18423-00 CD-18333-00 CD-18433-00 CD-18343-00 HEIGHT 1800 1800 1800 1800 1800 1800 1800 **OVERALL WIDTH** 300 400 600 800 900 1200 1200 **COLUMN WIDTH** 1X300 1X400 2X300 2X400 3X300 3X400 4X300 DEPTH 490 490 490 490 490 490 490 **LEGS HEIGHT 30** SHELF EQUIPMENT **BAR WITH HOOKS CLOTHING HOOK KEY LOCK** PADLOCK LOCK TYPES OF LOCKS AVAILABLE TYPES OF LOCKS: PAGE 92 **ADDITIONAL OPTIONS** AVAILABLE ADDITIONAL OPTIONS: PAGE 90 COLOR OPTIONS AVAILABLE COLOR OPTIONS: PAGE 173 Five-level lockers 600/800 900/1200 300/400 1200/ **Doors available in:** MFC HPL GLASS STANDARD VERSION PRODUCT CODE CD-15315-00 CD-15415-00 CD-15325-00 CD-15425-00 CD-15335-00 CD-15435-00 CD-15345-00 HEIGHT 1500 1500 1500 1500 1500 1500 1500 PRODUCT CODE CD-18315-00 CD-18415-00 CD-18325-00 CD-18425-00 CD-18335-00 CD-18435-00 CD-18345-00 HEIGHT 1800 1800 1800 1800 1800 1800 1800 **OVERALL WIDTH** 300 400 600 800 900 1200 1200 **COLUMN WIDTH** 1X300 1X400 2X300 2X400 3X300 3X400 4X300 DEPTH 490 490 490 490 490 490 490 **LEGS HEIGHT 30** SHELF EQUIPMENT **BAR WITH HOOKS CLOTHING HOOK KEY LOCK** PADLOCK LOCK TYPES OF LOCKS AVAILABLE TYPES OF LOCKS: PAGE 92

AVAILABLE ADDITIONAL OPTIONS: PAGE 90

AVAILABLE COLOR OPTIONS: PAGE 173

**ADDITIONAL OPTIONS** 

**COLOR OPTIONS** 

#### Four-level lockers

#### Doors available in:











#### STANDARD VERSION

PRODUCT CODE

l	HEIGHT	1500	1500	1500	1500	1500	1500	1500	_
DIMENSIONS	PRODUCT CODE	CD-18314-00	CD-18414-00	CD-18324-00	CD-18424-00	CD-18334-00	CD-18434-00	CD-18344-00	-
S	HEIGHT	1800	1800	1800	1800	1800	1800	1800	-
Σ	OVERALL WIDTH	300	400	600	800	900	1200	1200	-
=	COLUMN WIDTH	1X300	1X400	2X300	2X400	3X300	3X400	4X300	-
	DEPTH	490	490	490	490	490	490	490	-
	LEGS HEIGHT 30	~	~	~	<b>~</b>	<b>~</b>	~	~	-
5	SHELF	-	-	-	-	-	-	-	-
EQUIPMENT	BAR WITH HOOKS	-	-	-	-	-	-	-	-
1 5	CLOTHING HOOK	-	-	-	-	-	-	-	-
	KEY LOCK	~	~	~	~	~	~	~	-
	PADLOCK LOCK	~	~	~	~	~	~	~	-

TYPES OF LOCKS **ADDITIONAL OPTIONS** COLOR OPTIONS


AVAILABLE TYPES OF LOCKS: PAGE 92 AVAILABLE ADDITIONAL OPTIONS: PAGE 90 AVAILABLE COLOR OPTIONS: PAGE 173

#### Clothing lockers L


Doors available in:

HPL GLASS









#### STANDARD VERSION

DIMENSIONS	PRODUCT CODE	CZ-15312-00	CZ-15412-00	CZ-15322-00	CZ-15422-00	CZ-15332-00	CZ-15432-00	CZ-15342-00	-
	HEIGHT	1500	1500	1500	1500	1500	1500	1500	-
	PRODUCT CODE	CZ-18312-00	CZ-18412-00	CZ-18322-00	CZ-18422-00	CZ-18332-00	CZ-18432-00	CZ-18342-00	-
S	HEIGHT	1800	1800	1800	1800	1800	1800	1800	-
Σ	OVERALL WIDTH	300	400	600	800	900	1200	1200	-
	COLUMN WIDTH	1X300	1X400	2X300	2X400	3X300	3X400	4X300	-
	DEPTH	490	490	490	490	490	490	490	-
$\overline{}$	LEGS HEIGHT 30	<b>~</b>	-						
Ӹ	SHELF	-	-	-	-	-	-	-	-
Ā	BAR WITH HOOKS	~	~	~	~	~	~	~	-
EQUIPMENT	CLOTHING HOOK	~	~	~	~	~	~	~	-
	KEY LOCK	~	~	~	~	~	~	~	-
	PADLOCK LOCK	~	~	~	~	~	~	~	-

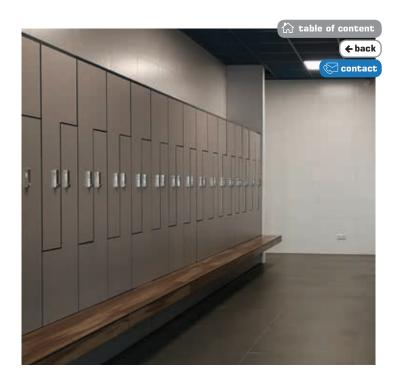
TYPES OF LOCKS **ADDITIONAL OPTIONS COLOR OPTIONS** 

AVAILABLE TYPES OF LOCKS: PAGE 92 AVAILABLE ADDITIONAL OPTIONS: PAGE 90 AVAILABLE COLOR OPTIONS: PAGE 173



# Patented modular construction - a worldwide innovation.

Modular construction means that the equipment, and thus the functions that the locker serves, can be changed over time. Therefore, it is a very economical solution in the longer term.

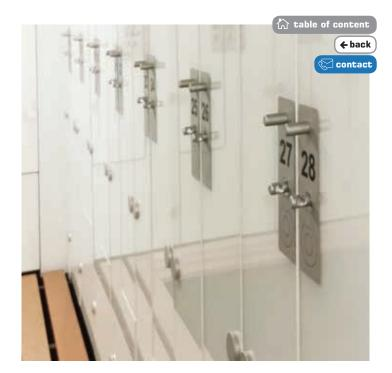






# The concept of **REUSE** - redefining ecology.

Thanks to the possibility of adapting lockers according to needs instead of replacing them with new ones, it's possible to customize the current ones. This is achievable, among other things, due to galvanized bodies, which significantly increase the lifespan of the product.








# Doors available in multiple materials.

Thanks to the fact that the fronts can be made of HPL, GLASS, METAL or MFC, they will perfectly fit the style and budget of any investment.












# **HPL** series **TAURUS** lockers are a revolution in the world of clothing lockers.

Extremely durable, easy to maintain. Available in natural decors and textures such as stone, concrete or wood.



# **TAURUS**

# TAURUS HPL lockers

#### Body:

HPL - High pressure laminate

Doors:

HPL - High pressure laminate



page 96



Protected design WP.30407 (hinge)

#### **Description:**

HPL panels are a modern material of the 21st century, characterized by exceptional durability, waterproof properties, and antibacterial features. When investing in clothing lockers, customers expect years of durability, and no other material provides such excellent longevity and functionality.


HPL lockers perform exceptionally well in extreme conditions, for example, in food processing plants or swimming pools, where aggressive environments and con-

tinuous user rotation cause high impact on the lockers.

HPL panels are offered in natural decors and textures such as stone, concrete, or wood, allowing for the creation of unique compositions.

TAURUS lockers, extremely durable and easy to maintain, are custom-made at no extra charge. To learn more, please contact us. Choosing HPL lockers from ALSANIT guarantees satisfaction.

















Quality confirmed by certificates



100% waterproof



Even gaps between the doors



Frontlaying doors



The most durable on the market

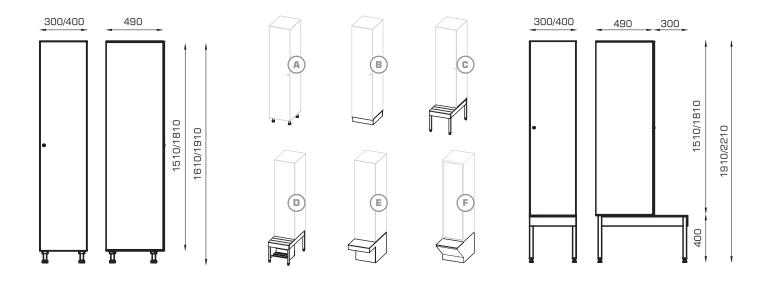


Antibacterial and antifungal properties




#### Standard dimensions

#### **Base options**



#### Standard equipment







AVAILABLE COLOR OPTIONS: PAGE 173

**COLOR OPTIONS** 



#### Two-level lockers



1510

TD-18412-01

1810

400

1X400

490

1510

TD-18322-01

1810

600

2X300

490

1510

TD-18312-01

1810

300

1X300

490



1510

TD-18422-01

1810

800

2X400

490



1510

TD-18432-01

1810

1200

3X400

490



1510

TD-18342-01

1810

1200

4X300

490

#### STANDARD VERSION

CO.	
Ž	
ō	
=	
4	
5	
=	
€	

PRODUCT CODE HEIGHT PRODUCT CODE HEIGHT **OVERALL WIDTH COLUMN WIDTH** DEPTH

PADLOCK LOCK

**LEGS HEIGHT 100** SHELF **BAR WITH HOOKS CLOTHING HOOK KEY LOCK** 

TYPES OF LOCKS **ADDITIONAL OPTIONS COLOR OPTIONS** 

AVAILABLE TYPES OF LOCKS: PAGE 92 AVAILABLE ADDITIONAL OPTIONS: PAGE 90 AVAILABLE COLOR OPTIONS: PAGE 173

1510

TD-18332-01

1810

900

3X300

490

### TAURUS HPL lockers

#### Three-level lockers 600/800 300/400 900/1200 1200/-STANDARD VERSION PRODUCT CODE TD-15323-00 TD-15313-00 TD-15413-00 TD-15423-00 TD-15333-00 TD-15433-00 TD-15343-00 HEIGHT 1510 1510 1510 1510 1510 1510 1510 DIMENSIONS PRODUCT CODE TD-18313-00 TD-18413-00 TD-18323-00 TD-18423-00 TD-18333-00 TD-18433-00 TD-18343-00 HEIGHT 1810 1810 1810 1810 1810 1810 1810 **OVERALL WIDTH** 300 400 600 800 900 1200 1200 **COLUMN WIDTH** 1X300 1X400 2X300 2X400 3X300 3X400 4X300 DEPTH 490 490 490 490 490 490 490 **LEGS HEIGHT 100** SHELF EQUIPMENT **BAR WITH HOOKS CLOTHING HOOK KEY LOCK** PADLOCK LOCK TYPES OF LOCKS AVAILABLE TYPES OF LOCKS: PAGE 92 **ADDITIONAL OPTIONS** AVAILABLE ADDITIONAL OPTIONS: PAGE 90 **COLOR OPTIONS** AVAILABLE COLOR OPTIONS: PAGE 173 Five-level lockers 600/800 300/400 900/1200 1200/-STANDARD VERSION

	STANDARD VERSION			V		V		4	
	PRODUCT CODE	TD-15315-00	TD-15415-00	TD-15325-00	TD-15425-00	TD-15335-00	TD-15435-00	TD-15345-00	-
DIMENSIONS	HEIGHT	1510	1510	1510	1510	1510	1510	1510	-
	PRODUCT CODE	TD-18315-00	TD-18415-00	TD-18325-00	TD-18425-00	TD-18335-00	TD-18435-00	TD-18345-00	-
S	HEIGHT	1810	1810	1810	1810	1810	1810	1810	-
Z	OVERALL WIDTH	300	400	600	800	900	1200	1200	-
^	COLUMN WIDTH	1X300	1X400	2X300	2X400	3X300	3X400	4X300	-
	DEPTH	490	490	490	490	490	490	490	-
	LEGS HEIGHT 100	<b>~</b>	-						
5	SHELF	-	-	-	-	-	-	-	-
M	BAR WITH HOOKS	-	-	-	-	-	-	-	-
EQUIPMENT	CLOTHING HOOK	-	-	-	-	-	-	-	-
입	KEY LOCK	~	~	~	~	~	~	~	-
	PADLOCK LOCK	~	~	~	~	~	~	~	-

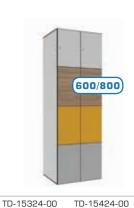
TYPES OF LOCKS
AVAILABLE TYPES OF LOCKS: PAGE 92
ADDITIONAL OPTIONS
AVAILABLE ADDITIONAL OPTIONS: PAGE 90
COLOR OPTIONS
AVAILABLE COLOR OPTIONS: PAGE 173



#### Four-level lockers



1510







#### STANDARD VERSION

PRODUCT CODE

ဟ	HEIGHT
SNOIS	PRODUCT CODE
<u>S</u>	HEIGHT
	OVERALL WIDTH
	COLUMN WIDTH
	DEPTH

HEIGHT
PRODUCT CODE
HEIGHT
OVERALL WIDTH
COLUMN WIDTH
DEPTH
LEGS HEIGHT 100

TD-18314-00	TD-18414-00
1810	1810
300	400
1X300	1X400
490	490
~	~
-	-
-	-

1510

	1810	
	600	
)	2X300	
	490	
	<b>~</b>	

1510

TD-18324-00

TD-18334-00 TD-18424-00 1810 800 2X400 490

1510

1810 900 3X300 490

1510

TD-18434-00 TD-18344-00

1510

1810

1200

3X400

490



1510



EQUIPMENT


SHELF **BAR WITH HOOKS CLOTHING HOOK KEY LOCK** PADLOCK LOCK

TYPES OF LOCKS **ADDITIONAL OPTIONS COLOR OPTIONS** 










1510


TZ-18422-00

1810

800

2X400





#### STANDARD VERSION

$\bigcap$	PRODUCT CODE
w	HEIGHT
ONS	PRODUCT CODE
NSI	HEIGHT
Z	OVERALL WIDTH

**HEIGHT** PRODUCT CODE HEIGHT **OVERALL WIDTH COLUMN WIDTH** DEPTH



**LEGS HEIGHT 100 BAR WITH HOOKS CLOTHING HOOK** KEY LOCK PADLOCK LOCK

TZ-1831	2-0
1810	J
300	
1X30	0
490	
<b>~</b>	

TZ-15312-00

1510

490	490
<b>~</b>	~
-	-

TZ-15412-00

1510

TZ-18412-00

1810

400

1X400	2X300
490	490
~	~
-	-

1510

TZ-18322-00

1810

600



3X300 490

1510

TZ-18332-00

1810

900

1200
3X400
490
<b>~</b>

1510

TZ-18432-00

1810

TZ-18342-00	
1810	
1200	
4X300	
490	

1510










# HPL lockers, initially used exclusively in swimming pools, are now in common use.

We are the largest manufacturer of HPL lockers in Poland. Thanks to our acquired experience, our furniture is perfected in every detail.








# In-house accessories and fittings for lockers.

Since we design and manufacture accessories and fittings for lockers ourselves, we have confidence in their highest quality and durability.








## Antibacterial properties of HPL.

Due to the standard antibacterial and antifungal properties of HPL panels, they are perfect for industries such as pharmaceuticals or food processing.











Lockers made of HPL, which construction is made using patented system of aluminum profiles.

ARTUS lockers ensure strength and durability for many years, while maintaining a modern look and functionality.



# **ARTUS**

### ARTUS HPL lockers on profiles



**HPL** - High pressure laminate **ALUMINUM** - Anodized aluminum profiles

Doors:

HPL - High pressure laminate



page 96 → )



Patents: P.220888 (profile system) P.425699 (hidden hinge) Protected design: WP.30407 (hinge)

#### **Description:**

ARTUS series lockers are distinguished by specially designed structural profiles. They allow for the installation of additional options:

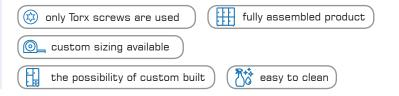
- AQUARI hinges that open at 180 degrees and allow for the construction of PIANO doors,
- LED lighting, which gives the lockers a modern and eye-catching character. The mounting socket for these elements if not used is discreetly hidden behind an elegant aluminum cover.

Thanks to innovative solutions, these

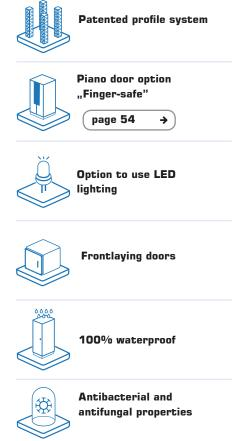
lockers offer the possibility of configuration to any dimension, maximally meeting individual needs.

Although initially HPL lockers were intended for use in swimming pools, their excellent properties have led to their application in many other facilities.

Investing in ARTUS lockers is a choice of uncompromising quality. Designed for durability, functionality and elegant appearance, they prove that excellence is within reach of each of our customers.



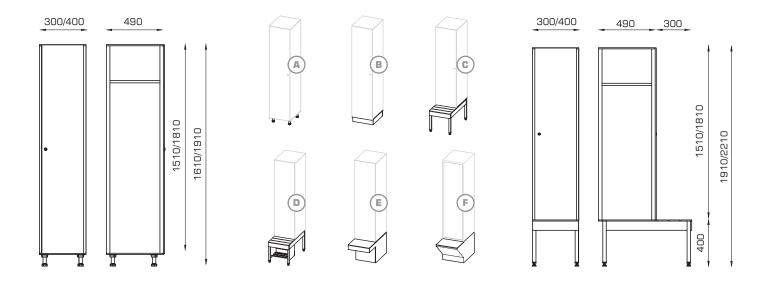






#### Standard dimensions

#### **Base options**



#### Standard equipment













AD-15431-01


1510

AD-18431-01

1810

1200

3X400



AD-15341-01

1510

AD-18341-01

1810

1200

4X300

#### STANDARD VERSION

DIMENSIONS

PRODUCT CODE AD-15311-01 AD-15411-01 AD-15321-01 AD-15421-01 AD-15331-01 HEIGHT 1510 1510 1510 1510 1510 PRODUCT CODE AD-18311-01 AD-18411-01 AD-18321-01 AD-18421-01 AD-18331-01 HEIGHT 1810 1810 1810 1810 1810 **OVERALL WIDTH** 300 800 900 400 600 **COLUMN WIDTH** 1X300 1X400 2X300 2X400 3X300 DEPTH 490 490 490 490 490

EQUIPMENT

 LEGS HEIGHT 100
 Y
 Y
 Y
 Y
 Y
 Y
 Y
 Y
 Y
 Y
 Y
 Y
 Y
 Y
 Y
 Y
 Y
 Y
 Y
 Y
 Y
 Y
 Y
 Y
 Y
 Y
 Y
 Y
 Y
 Y
 Y
 Y
 Y
 Y
 Y
 Y
 Y
 Y
 Y
 Y
 Y
 Y
 Y
 Y
 Y
 Y
 Y
 Y
 Y
 Y
 Y
 Y
 Y
 Y
 Y
 Y
 Y
 Y
 Y
 Y
 Y
 Y
 Y
 Y
 Y
 Y
 Y
 Y
 Y
 Y
 Y
 Y
 Y
 Y
 Y
 Y
 Y
 Y
 Y
 Y
 Y
 Y
 Y
 Y
 Y
 Y
 Y
 Y
 Y
 Y
 Y
 Y
 Y
 Y
 Y
 Y
 Y
 Y
 Y
 Y
 Y
 Y
 Y
 Y
 Y

TYPES OF LOCKS
+ ADDITIONAL OPTIONS
COLOR OPTIONS



#### Two-level lockers



1510

AD-18412-01

1810

400

1X400

490

1510

AD-18312-01

1810

300

1X300

490



AD-15422-01

1510

AD-18422-01

1810

800

2X400

490

AD-15322-01

1510

AD-18322-01


1810

600

2X300

490





#### STANDARD VERSION

DIMENSIONS

HEIGHT PRODUCT CODE HEIGHT **OVERALL WIDTH COLUMN WIDTH** 

PRODUCT CODE

DEPTH LEGS HEIGHT 100

SHELF **BAR WITH HOOKS CLOTHING HOOK** KEY LOCK PADLOCK LOCK

TYPES OF LOCKS **ADDITIONAL OPTIONS COLOR OPTIONS** 

AD-15332-01	AD-15432-01	AD-15342-01	
1510	1510	1510	
AD-18332-01	AD-18432-01	AD-18342-01	
1810	1810	1810	
900	1200	1200	

3X400

490

3X300

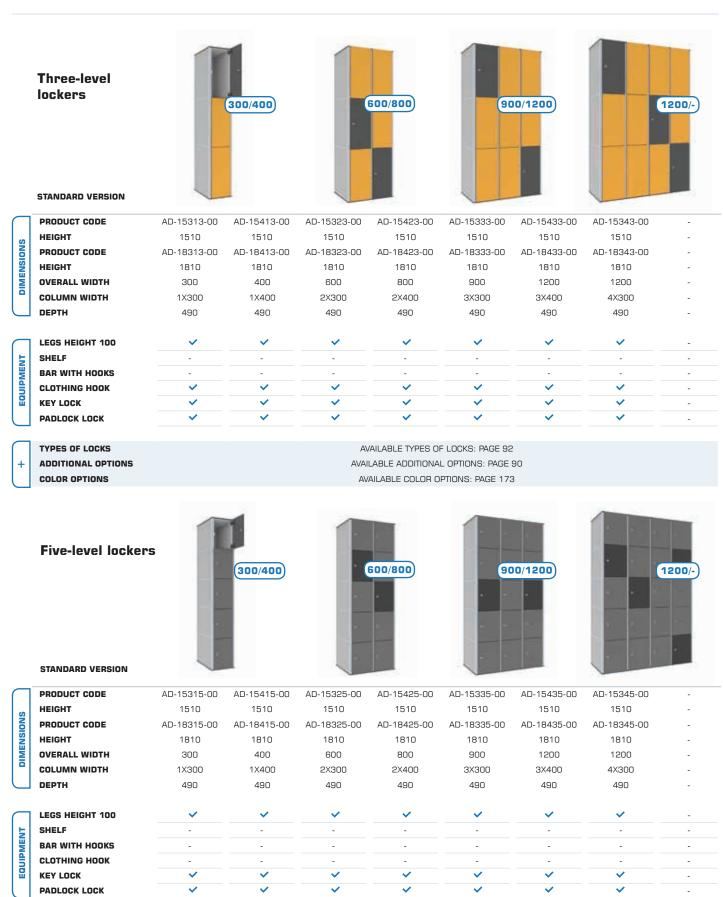
490

AVAILABLE TYPES OF LOCKS: PAGE 92 AVAILABLE ADDITIONAL OPTIONS: PAGE 90 AVAILABLE COLOR OPTIONS: PAGE 173

4X300

490

## ARTUS HPL lockers on profiles



AVAILABLE TYPES OF LOCKS: PAGE 92

AVAILABLE ADDITIONAL OPTIONS: PAGE 90

AVAILABLE COLOR OPTIONS: PAGE 173

TYPES OF LOCKS

**COLOR OPTIONS** 

**ADDITIONAL OPTIONS** 







1510

AD-18414-00

1810

400

1X400

490

1510


AD-18324-00


1810

600

2X300

490







#### STANDARD VERSION

	PRODUCT CODE
<sub>CO</sub>	HEIGHT
ä	PRODUCT CODE
S	HEIGHT
DIMENSIONS	OVERALL WIDTH
ੂ	COLUMN WIDTH
	DEDTU

GHT
RALL WIDTH
UMN WIDTH
тн
S HEIGHT 100
1 6

PIN
CC UFICUT 400
GS HEIGHT 100
ELF R WITH HOOKS
OTHING HOOKS
Y LOCK

LEGS HEIGHT 100	
SHELF	
BAR WITH HOOKS	
CLOTHING HOOK	
KEY LOCK	
PADLOCK LOCK	

~	~
-	-
-	-
-	-
<b>~</b>	~

1510

AD-18314-00

1810

300

1X300

490

490

1510

AD-18424-00

1810

800

2X400

490 490

1510

AD-18334-00

1810

900

3X300



1510

AD-18434-00

1810

1200

3X400



1510

AD-18344-00

1810

1200

4X300

490


EQUIPMENT

TYPES OF LOCKS **ADDITIONAL OPTIONS** COLOR OPTIONS

AVAILABLE TYPES OF LOCKS: PAGE 92 AVAILABLE ADDITIONAL OPTIONS: PAGE 90 AVAILABLE COLOR OPTIONS: PAGE 173

#### Clothing lockers L





AZ-15422-00


1510

AZ-18422-00

1810

800

2X400





#### STANDARD VERSION

ທ	HEIG
Ž	PROD
NSI	HEIG
Z	OVER
	COLU

HEIGHT
PRODUCT CODE
HEIGHT
OVERALL WIDTH
COLUMN WIDTH
DEPTH

PRODUCT CODE



LEGS HEIGHT 100
SHELF
BAR WITH HOOKS
CLOTHING HOOK
KEY LOCK
DADLOCK LOCK





AZ-15312-00

1510

AZ-18312-00

1810

300

1X300

490

<b>~</b>	<b>~</b>	~
-	-	-
<b>~</b>	~	~
~	~	~

AZ-15412-00

1510

AZ-18412-00

1810

400

1X400

490

AZ-15322-00

1510

AZ-18322-00

1810

600

2X300

490

490	49
~	
-	-
~	_
~	_

490	490
~	~
-	-
<b>~</b>	~
	_

1510

AZ-18332-00

1810

900

3X300

<b>~</b>	~
-	-
~	~
~	~
~	~

1510

AZ-18432-00

1810

1200

3X400

•	-
-	-
~	-
~	-
~	-
~	-

1510

AZ-18342-00

1810

1200

4X300


490

TYPES OF LOCKS **ADDITIONAL OPTIONS COLOR OPTIONS** 





### Lockers divided into three compartments





#### STANDARD VERSION

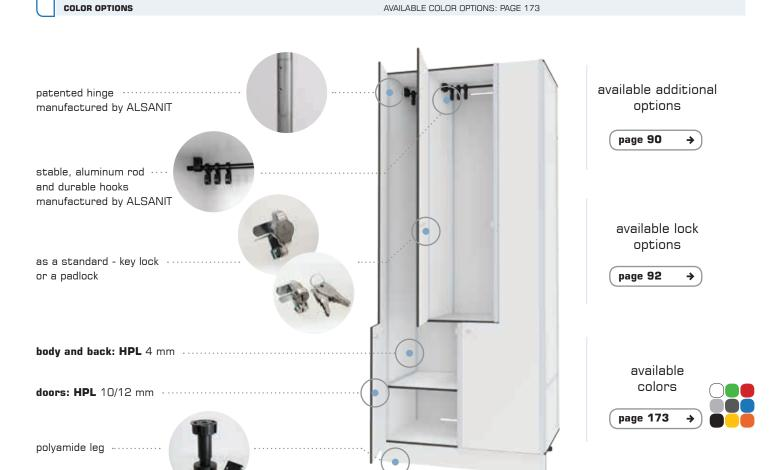
TYPES OF LOCKS

**ADDITIONAL OPTIONS** 

$\bigcap$	PRODUCT CODE	ADZ-1580	ADZ-15105
DIMENSIONS	HEIGHT	1510	1510
	PRODUCT CODE	ADZ-1880	ADZ-18105
S	HEIGHT	1810	1810
Σ	OVERALL WIDTH	800	1050
	COLUMN WIDTH	WIDTH OF COMPARTMENTS WITHOUT PROFILES - 2X190+1X300	WIDTH OF COMPARTMENTS WITHOUT PROFILES- 2X265+1X400
$\Box$	DEPTH	490	490
	LEGS HEIGHT 100	<b>✓</b>	<b>✓</b>
5	SHELF	<b>✓</b>	<b>~</b>
EQUIPMENT	BAR WITH HOOKS	<b>✓</b>	<b>✓</b>
=	CLOTHING HOOK	<b>✓</b>	<b>✓</b>
	KEY LOCK	<b>✓</b>	<b>✓</b>
	PADLOCK LOCK	~	<b>✓</b>

AVAILABLE TYPES OF LOCKS: PAGE 92


AVAILABLE ADDITIONAL OPTIONS: PAGE 90





#### **HPL** lockers - naturally waterproof.

The waterproofness and durability of HPL panels have become legendary. ALSANIT's HPL lockers are a combination of the material's best properties with years of experience in furniture production. It's a combination that guarantees satisfaction.







## Innovative construction of aluminum profiles.

The specially developed and patented profile system allows for achieving an excellent visual impression. The profiles provide the possibility of installing LED lighting, which distinguishes ALSANIT lockers from other products.







# PIANO doors with "Finger-safe" function.

The profile system allows for the installation of another innovation, which serves both safety and aesthetic functions.



# **LUXA** lockers represent elegance in a simple form and a nod towards **S**candinavian style.

Thanks to a rich color palette, they allow for many possibilities in interior design.



# **LUXA**

### **LUXA** MFC lockers



MFC - Laminated chipboard

Doors:

MFC - Laminated chipboard



page 96



Protected design: WP.30407 (hinge)

#### **Description:**

Lockers made of chipboard are highly regarded and versatile in their application - from modern offices to fitness clubs.

In the LUXA series, the available color palette of chipboard panels is impressive, and moreover, they are available in natural textures and patterns such as stone or wood. We do not limit ourselves only to doors; the bodies can also be made according to individual preferences, based on a wide range of panel decors.

An additional accent is provided by the

edges bonded with ABS tape using the latest hot-air edge banding technology, giving the effect of an almost invisible joint. This innovative technology is a standard for us, although it appeared on the market only a few years ago.

For facilities where furniture is not exposed to excessive moisture, LUXA lockers are an excellent choice because they offer the possibility of creating original and stylish compositions at an attractive price.









**Budget** solutions



Even gaps between the doors



Frontlaying doors



Decors also available in 3D structure

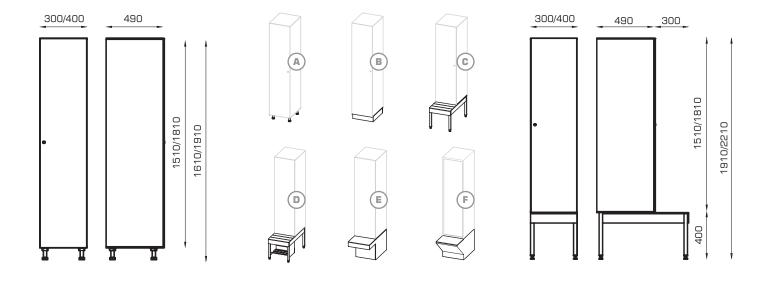


Available in High Gloss




#### Standard dimensions

#### **Base options**



#### Standard equipment













LD-15431-01

LD-15331-01



LD-15341-01

STANDARD VERSION

PRODUCT CODE

DIMENSIONS

HEIGHT 1510 1510 1510 1510 1510 1510 1510 PRODUCT CODE LD-18311-01 LD-18411-01 LD-18321-01 LD-18421-01 LD-18331-01 LD-18431-01 LD-18341-01 HEIGHT 1810 1810 1810 1810 1810 1810 1810 **OVERALL WIDTH** 300 600 800 900 1200 1200 400 **COLUMN WIDTH** 1X300 1X400 2X300 2X400 3X300 3X400 4X300 DEPTH 490 490 490 490 490 490 490 LEGS HEIGHT 100 SHELF **BAR WITH HOOKS CLOTHING HOOK** KEY LOCK

EQUIPMENT

TYPES OF LOCKS
ADDITIONAL OPTIONS
COLOR OPTIONS

PADLOCK LOCK









1510

LD-18422-01

1810

800



1510

LD-18432-01

1810

1200

3X400



#### STANDARD VERSION

PRODUCT CODE

S	HEIGHT
ONS	PRODUCT CODE
2	HEIGHT
JME	OVERALL WIDTH
0	COLUMN WIDTH

LEGS HEIGHT 100
SHELF
BAR WITH HOOKS
CLOTHING HOOK
KEY LOCK

LD-15312-01	LD-15412-01
1510	1510
LD-18312-01	LD-18412-01
1810	1810
300	400
1X300	1X400
490	490

,,,	.00	.00
<b>~</b>	<b>~</b>	~
<b>~</b>	<b>~</b>	~
<b>/</b>	~	~
<b>~</b>	~	~
<b>~</b>	~	~

2X300	2X400
490	490
<b>~</b>	<b>~</b>
~	~
~	~
~	~
~	~

1510

LD-18322-01

1810

600

490	490
~	~
~	~
<b>~</b>	~
~	~
~	~

1510

LD-18332-01

1810

900

3X300

~	-
~	-
~	-
~	-
~	-

1510

LD-18342-01

1810

1200

4X300 490

TYPES OF LOCKS

+ ADDITIONAL OPTIONS

COLOR OPTIONS

PADLOCK LOCK

### **LUXA** MFC lockers

#### Three-level lockers





1510

1810

600

2X300

490





#### STANDARD VERSION

	ı
S	ı
Z	ı
ō	ı
-	ı
<u>57</u>	ı
2	ı
ш	ı
5	ı
	ı
	ı
	ı


EQUIPMENT

PRODUCT CODE
HEIGHT
PRODUCT CODE
HEIGHT
OVERALL WIDTH
COLUMN WIDTH
DEPTH





LEGS HEIGHT 100
SHELF
BAR WITH HOOKS
CLOTHING HOOK
KEY LOCK
PADLOCK LOCK



1510



1510


LD-18413-00

1810

400

1X400

490





1510

LD-18333-00

1200 3X400 490

1510

LD-18433-00

1810



1510

LD-18343-00

1810

1200

4X300

490



TYPES OF LOCKS **ADDITIONAL OPTIONS** COLOR OPTIONS

AVAILABLE TYPES OF LOCKS: PAGE 92 AVAILABLE ADDITIONAL OPTIONS: PAGE 90 AVAILABLE COLOR OPTIONS: PAGE 173

#### Five-level lockers




1510

1510


LD-18315-00 1810 300

> 1X300 490

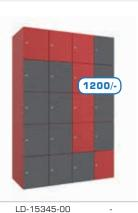


1510

1510



1510



1510

#### STANDARD VERSION

PRODUCT CODE

S	
Z	
0	
70	
~	
fi.	
₹	
$\leq$	

HEIGHT
PRODUCT CODE
HEIGHT
OVERALL WIDTH
COLUMN WIDTH
DEPTH



**LEGS HEIGHT 100** 

SHELF					
BAR WITH HOOKS					
CLOTHING HOOK					
KEY LOCK					
PADLOCK LOCK					

TYPES OF LOCKS				
ADDITIONAL OPTIONS				
COLOR OPTIONS				

LD-18415-00	LD-18325-00	LD-18425-00	LD-18335-00	LD-18435-00	LD-18345-00	-
1810	1810	1810	1810	1810	1810	-
400	600	800	900	1200	1200	-
1X400	2X300	2X400	3X300	3X400	4X300	-
490	490	490	490	490	490	-
~	~	~	~	~	~	-
-	_	_	-	-	_	-
-	-	-	-	-	-	-
-	-	-	-	-	-	-
~	~	~	~	~	~	-
~	~	~	~	~	~	-
	1810 400 1X400 490 	1810 1810 400 600 1X400 2X300 490 490 	1810 1810 1810 400 600 800 1X400 2X300 2X400 490 490 490	1810     1810     1810     1810       400     600     800     900       1X400     2X300     2X400     3X300       490     490     490     490       •     -     -     -       -     -     - <td>1810     1810     1810     1810     1810       400     600     800     900     1200       1X400     2X300     2X400     3X300     3X400       490     490     490     490     490       -     -     -     -     -       -     -     -     -     -       -     -     -     -     -       -     -     -     -     -       -     -     -     -     -       -     -     -     -     -       -     -     -     -     -       -     -     -     -     -       -     -     -     -     -       -     -     -     -     -       -     -     -     -     -       -     -     -     -     -       -     -     -     -     -       -     -     -     -     -       -     -     -     -     -       -     -     -     -     -       -     -     -     -     -       -     -     -     -     -</td> <td>1810     1810     1810     1810     1810     1810     1810       400     600     800     900     1200     1200       1X400     2X300     2X400     3X300     3X400     4X300       490     490     490     490     490     490       -     -     -     -     -       -     -     -     -     -       -     -     -     -     -       -     -     -     -     -       -     -     -     -     -       -     -     -     -     -       -     -     -     -     -       -     -     -     -     -       -     -     -     -     -       -     -     -     -     -       -     -     -     -     -       -     -     -     -     -       -     -     -     -     -       -     -     -     -     -       -     -     -     -     -       -     -     -     -     -       -     -     -     -     -</td>	1810     1810     1810     1810     1810       400     600     800     900     1200       1X400     2X300     2X400     3X300     3X400       490     490     490     490     490       -     -     -     -     -       -     -     -     -     -       -     -     -     -     -       -     -     -     -     -       -     -     -     -     -       -     -     -     -     -       -     -     -     -     -       -     -     -     -     -       -     -     -     -     -       -     -     -     -     -       -     -     -     -     -       -     -     -     -     -       -     -     -     -     -       -     -     -     -     -       -     -     -     -     -       -     -     -     -     -       -     -     -     -     -       -     -     -     -     -	1810     1810     1810     1810     1810     1810     1810       400     600     800     900     1200     1200       1X400     2X300     2X400     3X300     3X400     4X300       490     490     490     490     490     490       -     -     -     -     -       -     -     -     -     -       -     -     -     -     -       -     -     -     -     -       -     -     -     -     -       -     -     -     -     -       -     -     -     -     -       -     -     -     -     -       -     -     -     -     -       -     -     -     -     -       -     -     -     -     -       -     -     -     -     -       -     -     -     -     -       -     -     -     -     -       -     -     -     -     -       -     -     -     -     -       -     -     -     -     -

1510



ontact c

### Four-level lockers









#### STANDARD VERSION

DIMENSIONS	PRODUCT CODE	LD-15314-00	LD-15414-00	LD-15324-00	LD-15424-00	LD-15334-00	LD-15434-00	LD-15344-00	-
	HEIGHT	1510	1510	1510	1510	1510	1510	1510	-
	PRODUCT CODE	LD-18314-00	LD-18414-00	LD-18324-00	LD-18424-00	LD-18334-00	LD-18434-00	LD-18344-00	-
	HEIGHT	1810	1810	1810	1810	1810	1810	1810	-
	OVERALL WIDTH	300	400	600	800	900	1200	1200	-
	COLUMN WIDTH	1X300	1X400	2X300	2X400	3X300	3X400	4X300	-
$\bigcup$	DEPTH	490	490	490	490	490	490	490	-
	LEGS HEIGHT 100	~	<b>~</b>	<b>~</b>	~	~	<b>~</b>	<b>~</b>	-
EQUIPMENT	SHELF	-	-	-	-	-	-	-	-
	BAR WITH HOOKS	-	-	-	-	-	-	-	-
	CLOTHING HOOK	-	-	-	-	-	-	-	-
	KEY LOCK	~	~	~	~	~	~	<b>~</b>	-
	PADLOCK LOCK	~	~	~	~	~	~	~	-

TYPES OF LOCKS
ADDITIONAL OPTIONS
COLOR OPTIONS










# Big impression at a small price.


By using cost-effective materials and a rich color palette, you can achieve a WOW effect without risking budget strain.



### Design support together we create space.

Thanks to cooperation with ALSANIT, it's easy to brighten up and add variety to interiors.








# Metal furniture is one of our specialties - we design and manufacture it ourselves.

We pay attention to every detail to meet the users' requirements and provide the best solution for a budget-friendly metal locker.



# **VELA**

## **VELA** metal body, metal / hpl / mfc doors

### ☐ Body:

METAL - Powder-coated galvanized steel

### Doors:

METAL - Powder-coated galvanized steel

HPL - High pressure laminateMFC - Laminated chipboard

Prepared for
Smart Locker

page 96 →

### **Description:**

In the competitive market of metal lockers, many companies promote their products primarily based on price. However, the lowest price does not necessarily align with quality.

VELA lockers are available at a competitive price, but our priority in their design was to ensure quality and durability better than that of other manufacturers. We aimed to guarantee long-lasting, trouble-free use, which in the long run is more cost-effective than purchasing the cheapest products that quickly de-

teriorate

The bodies are always made of galvanized steel, with adjustable legs and durable accessories like those from our higher-end locker models. The ventilation system helps to avoid unpleasant odors and moisture buildup inside the locker, which is particularly important in schools and changing rooms where shoes and clothing are stored.

VELA lockers meet all legal requirements and are recommended with full confidence.



fully assembled product

reinforced metal doors



employee lockers - standard vertical partition



easy to clean

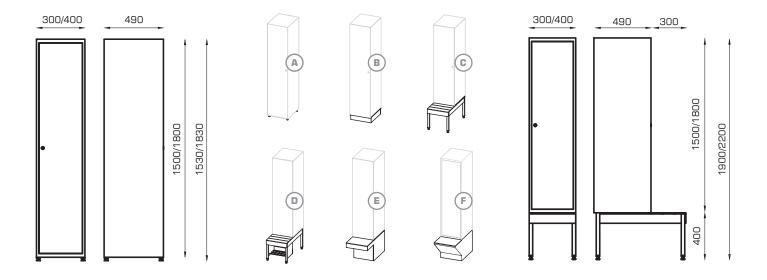







### Standard dimensions

### **B**ase options



### Standard equipment







IOCKEI S	
Doors available in:	
METAL MFC HPL	
STANDARD VERSION	
PRODUCT CODE	VD-15311-1
HEIGHT	1500









٦	PRODUCT CODE	VD-15311-11	VD-15411-11	VD-15321-11	VD-15421-11	VD-15331-11	VD-15431-11	VD-15341-11	-
	HEIGHT	1500	1500	1500	1500	1500	1500	1500	-
	PRODUCT CODE	VD-18311-11	VD-18411-11	VD-18321-11	VD-18421-11	VD-18331-11	VD-18431-11	VD-18341-11	-
	HEIGHT	1800	1800	1800	1800	1800	1800	1800	-
	OVERALL WIDTH	300	400	600	800	900	1200	1200	-
	COLUMN WIDTH	1X300	1X400	2X300	2X400	3X300	3X400	4X300	-
	DEPTH	490	490	490	490	490	490	490	-
1	LEGS HEIGHT 30	~	<b>~</b>	~	~	~	~	<b>~</b>	-
	SHELF + PRZEGRODA	~	~	~	~	~	~	~	-
	BAR WITH HOOKS	~	~	~	~	~	~	~	-
	CLOTHING HOOK	~	~	~	~	~	~	~	-
	KEY LOCK	~	~	~	~	~	~	~	-
	PADLOCK LOCK	~	~	~	~	~	~	~	-
_									

TYPES OF LOCKS
ADDITIONAL OPTIONS
COLOR OPTIONS

AVAILABLE TYPES OF LOCKS: PAGE 92

AVAILABLE ADDITIONAL OPTIONS: PAGE 90

AVAILABLE COLOR OPTIONS: PAGE 173

DIMENSIONS

EQUIPMENT



### Two-level lockers

Doors available in:














	PRODUCT CODE
	HEIGHT
Ö	PRODUCT CODE
S	HEIGHT
DIMENSIONS	OVERALL WIDTH
	COLUMN WIDTH
	DEPTH

LEGS HEIGHT 30
SHELF
BAR WITH HOOKS
CLOTHING HOOK
KEY LOCK

EQUIPMENT

DEPTH
LEGS HEIGHT 30
SHELF
BAR WITH HOOKS
CLOTHING HOOK
KEY LOCK
PADLOCK LOCK

TYPES OF LOCKS
ADDITIONAL OPTIONS
COLOR OPTIONS

VD-15312-01	VD-15412-01	VD-15322-01	VD-15422-01	VD-15332-01	VD-15432-01	VD-15342-01	-
1500	1500	1500	1500	1500	1500	1500	-
VD-18312-01	VD-18412-01	VD-18322-01	VD-18422-01	VD-18332-01	VD-18432-01	VD-18342-01	-
1800	1800	1800	1800	1800	1800	1800	-
300	400	600	800	900	1200	1200	-
1X300	1X400	2X300	2X400	3X300	3X400	4X300	-
490	490	490	490	490	490	490	-
~	~	<b>~</b>	<b>~</b>	<b>~</b>	~	<b>~</b>	-
~	~	~	~	~	~	~	-
~	~	~	~	~	~	~	-
~	~	~	~	~	~	~	-
~	~	~	~	~	~	~	-
~	~	~	~	~	~	~	-

AVAILABLE TYPES OF LOCKS: PAGE 92 AVAILABLE ADDITIONAL OPTIONS: PAGE 90 AVAILABLE COLOR OPTIONS: PAGE 173

## VELA metal body, metal / hpl / mfc doors

#### Three-level lockers 300/400 600/800 900/1200 1200/-Doors available in: METAL MFC HPL STANDARD VERSION PRODUCT CODE VD-15313-00 VD-15413-00 VD-15323-00 VD-15423-00 VD-15333-00 VD-15433-00 VD-15343-00 HEIGHT 1500 1500 1500 1500 1500 1500 1500 PRODUCT CODE VD-18313-00 VD-18413-00 VD-18323-00 VD-18423-00 VD-18333-00 VD-18433-00 VD-18343-00 HEIGHT 1800 1800 1800 1800 1800 1800 1800 **OVERALL WIDTH** 300 400 600 800 900 1200 1200 **COLUMN WIDTH** 1X300 1X400 2X300 2X400 3X300 3X400 4X300 DEPTH 490 490 490 490 490 490 490 **LEGS HEIGHT 30** SHELF EQUIPMENT **BAR WITH HOOKS CLOTHING HOOK KEY LOCK** PADLOCK LOCK TYPES OF LOCKS AVAILABLE TYPES OF LOCKS: PAGE 92 ADDITIONAL OPTIONS AVAILABLE ADDITIONAL OPTIONS: PAGE 90 COLOR OPTIONS AVAILABLE COLOR OPTIONS: PAGE 173 Five-level lockers 600/800 900/1200 300/400 1200/-**Doors** available in: METAL MFC HPL STANDARD VERSION PRODUCT CODE VD-15315-00 VD-15415-00 VD-15325-00 VD-15425-00 VD-15335-00 VD-15435-00 VD-15345-00 HEIGHT 1500 1500 1500 1500 1500 1500 1500 PRODUCT CODE VD-18315-00 VD-18415-00 VD-18325-00 VD-18425-00 VD-18335-00 VD-18435-00 VD-18345-00 HEIGHT 1800 1800 1800 1800 1800 1800 1800 **OVERALL WIDTH** 300 400 600 800 900 1200 1200 **COLUMN WIDTH** 1X300 1X400 2X300 2X400 3X300 3X400 4X300 DEPTH 490 490 490 490 490 490 490 **LEGS HEIGHT 30** SHELF EQUIPMENT **BAR WITH HOOKS CLOTHING HOOK**

AVAILABLE TYPES OF LOCKS: PAGE 92

AVAILABLE ADDITIONAL OPTIONS: PAGE 90

AVAILABLE COLOR OPTIONS: PAGE 173

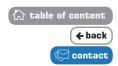
78

KEY LOCK PADLOCK LOCK

TYPES OF LOCKS

**COLOR OPTIONS** 

**ADDITIONAL OPTIONS** 



### Four-level lockers

Doors available in:





VD-15314-00

1500

VD-18314-00

1800

300

1X300

490

VZ-15312-00

1500

VZ-18312-00

1800

300

1X300

490



1500

VD-18414-00

1800

400

1X400

490





1500

VD-18334-00

1800

900

3X300



STANDARD VERSION PRODUCT CODE

HEIGHT PRODUCT CODE **HEIGHT OVERALL WIDTH COLUMN WIDTH** DEPTH

**LEGS HEIGHT 30** 

DIMENSIONS

1500 1500 VD-18324-00 VD-18424-00 1800 1800 600 800 2X300 2X400 490 490

VD-18344-00 VD-18434-00 1800 1800 1200 1200 3X400 4X300 490 490

490

1500

1500

SHELF EQUIPMENT **BAR WITH HOOKS CLOTHING HOOK KEY LOCK** PADLOCK LOCK

AVAILABLE TYPES OF LOCKS: PAGE 92 AVAILABLE ADDITIONAL OPTIONS: PAGE 90

AVAILABLE COLOR OPTIONS: PAGE 173


TYPES OF LOCKS **ADDITIONAL OPTIONS** COLOR OPTIONS

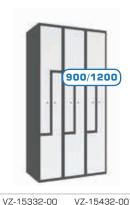
### Clothing lockers L

**Doors** available in:

METAL HPL









STANDARD VERSION

**HEIGHT** PRODUCT CODE HEIGHT **OVERALL WIDTH COLUMN WIDTH** DEPTH

PRODUCT CODE

VZ-15412-00

VZ-15322-00 VZ-15422-00 1500 1500 VZ-18322-00 VZ-18422-00 1800 1800 600 800

2X400

490

2X300

490

1500 1500 VZ-18332-00 VZ-18432-00 1800 1800 900 1200 3X300 3X400

490

1500 VZ-18342-00 1800 1200 4X300

490

EQUIPMENT

**LEGS HEIGHT 30 BAR WITH HOOKS CLOTHING HOOK** KEY LOCK PADLOCK LOCK


490

TYPES OF LOCKS **ADDITIONAL OPTIONS COLOR OPTIONS** 

AVAILABLE TYPES OF LOCKS: PAGE 92 AVAILABLE ADDITIONAL OPTIONS: PAGE 90 AVAILABLE COLOR OPTIONS: PAGE 173

### **VELA C** lockers with central access

### Lockers with central access





#### WERSJA STANDARD

ß	
2	
ᅵ이	
<u> </u>	
≦	
Ι≣Ι	
Ι≣Ι	
1 41	

PRODUCT CODE	VDC-15321-11	VDC-15341-11
HEIGHT	1510	1510
PRODUCT CODE	VDC-18321-11	VDC-18341-11
HEIGHT	1810	1810
OVERALL WIDTH	600	1200
COLUMN WIDTH	300	300
DEPTH	490	490
LEGS HEIGHT 100	<b>✓</b>	<b>~</b>

**BAR WITH HOOKS CLOTHING HOOK KEY LOCK** PADLOCK LOCK

TYPES OF LOCKS **ADDITIONAL OPTIONS COLOR OPTIONS** 

AVAILABLE TYPES OF LOCKS: PAGE 92 AVAILABLE ADDITIONAL OPTIONS: PAGE 90 AVAILABLE COLOR OPTIONS: PAGE 173



available additional options

→

page 90

available lock options

page 92

available colors

page 173





#### Smooth doors

Standard execution.



# Ideal for employee lockers. Additional partition as standard.

At no extra charge, we install the partition separating the area for clean clothes and dirty clothes. A must-have in employee lockers.



### Metal doors with perforation

Possible to be done at no extra charge.



# Excellent for schools. Doors reinforced with OMEGA profile.

The additional reinforcement of metal doors ensures that even budget lockers are durable and resilient at schools.



#### Doors with a plexiglass window

Available for a surcharge.



# Why choose VELA lockers?


Vela offers a wide range of configuration options at an affordable price.

It is a system that utilizes metal bodies optimally tailored to the needs of users in places such as schools, workplaces, and offices. There is the possibility of using various door options - from choosing the material, METAL, HPL, or MFC, to their function, and matching the color.



# Galvanized steel - an ALSANIT standard that makes a difference.

By using galvanized steel, we ensure that our products are an investment for many years to come. We constantly strive to deliver products that are better than those currently available on the market.







# Prepared for SMART LOCKERS.

With years of experience in delivering intelligent locker systems, our products are prepared for SMART LOCKERS installation.







### Benches are the perfect add on to any locker room.

Properly chosen, they can add character to the interior - make it more friendly and inviting.

available colors

page 173 →



### **Benches PRO-FI**

### **HPL**

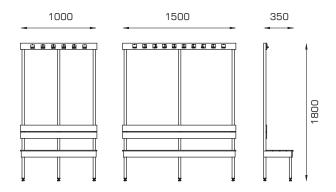
### table of content




Aluminum construction with seats made of HPL. Standard ALSANIT benches.

### Classic approach











**Benches LO-FI** 

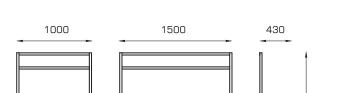
### Metal bench with an eye-catching seat

An elegant combination of steel and wood-like HPL panels. Optionally include hooks.




1600

10 mm 12 mm









### **Benches HI-FI**

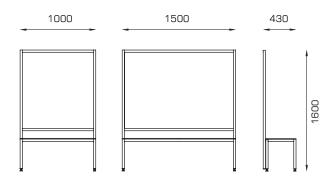
### Openwork backs

Steel frames with HPL seats. Optionally include hooks.

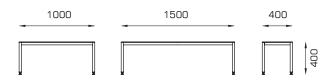
### HPL

10 mm

12 mm









### Options - available for any model

1000 1500 430

Option with low backrest




Optional slat direction for seats



Optional shoe shelf





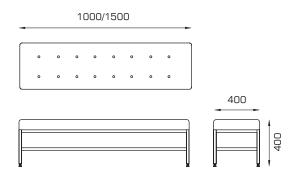
### Upholstered benches

# ← back

### **Elegance and comfort**

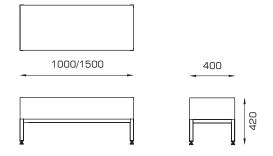
The combination of a classic bench with elegant upholstery - beauty and elegance encapsulated in a simple minimalist form. Perfect for both modern and classical interiors.

### IRIS





### **LANDO**





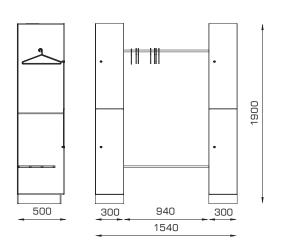
## Additional options



		AVAILABLE FOR LOCKERS MADE OF:	
	HPL	METAL	MFC
PLATE 30X30	✓	~	~
PLATE 35X60	✓	~	~
PLATE 45X120	<b>✓</b>	~	~
NGRAVING	<b>✓</b>	-	-
AR WITH HOOKS	✓	~	~
ANTI-BURGLARY SYSTEM	<b>✓</b>	-	<b>~</b>
		POSSIBILITY OF MAKING FROM:	
	HPL	METAL	MFC
USTOM DIVISION	<b>✓</b>	~	~
LANTED ROOF	✓	<b>~</b>	-
LINTH	<b>✓</b>	<b>~</b>	<b>~</b>
LEG COVERS	✓	-	~

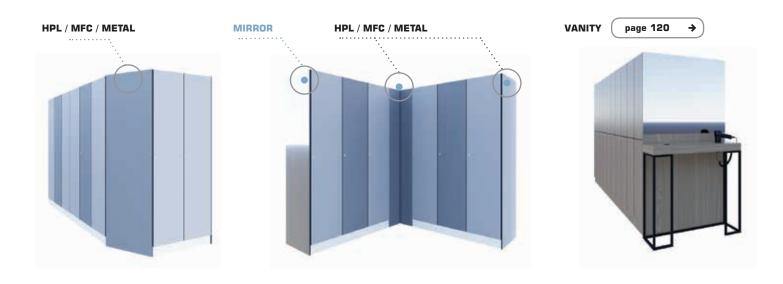


### **C**onnecting lockers into wardrobes





### Side and corner covers



### Locks for lockers

**Security** - a common value of the locks we offer, that is why we only provide those from reputable manufacturers. Below, we describe three additional features that guided us in selecting the locks for our products.

**Waterproofnes** - prepared to work in any conditions.

Prioritizing quality above all, we have decided that all locks offered by us are suitable for use in moist areas.

Interchangeability - lock models can be exchanged at any time, changing from a lower model to a higher one. This way, the locker room can be modernized without the need for costly door replacement. When changing locks to deposit or electronic locks, additional holes will have to be made in doors.

Availability - don't waste time waiting. A strong aspect of our offer is the availability of locks on stock, significantly reducing the time needed to complete the order. For projects with slot or digital locks above 200 compartments, please contact us to confirm availability.

**Cam locks**, the locks we offer have a 1/1000 combination, meaning the chance of opening with your key any another locker is 0.1%.

**Padlock locks**, an alternative to key locks is padlocks. The recommended shackle diameter for padlocks is 5-7 mm.

# The option to use any lock.

We are not limited to our own selection; we can integrate the locker with any lock specified by the client.



**Code locks** are maintenance-free solutions. All code locks offered by us have a master key opening option in case the code is forgotten.



**Deposit locks**, Coin-operated or token-operated locks are capable of accepting coins or tokens into a special container. Locks can operate on coins of 1/2 EUR. In case of key loss, locks can be opened using a master key.

**Electronic lock** that support the standard RFID are modern programmable locks operated by CARDS, WRISTBANDS, or other RFID TOKENS. Available in both OFFLINE versions powered by batteries and ONLINE versions powered externally.













# SMART LOCKERS

Smart Locker systems provide solutions for every type of business. Discover the details and see how you can benefit from them.



### The benefits of using Smart Lockers

What is a Smart Locker and why is it the product of the future?

A Smart Locker is more than just a storage or parcel delivery point. It consolidates various functions into one system, addressing the logistical challenges faced by modern businesses, institutions, and schools. It provides solutions for personal item storage, product sales or rentals,

parcel delivery and pickup, as well as controlled distribution of company or institutional items. These are just a few examples of the many applications of Smart Lockers.

### SMART LOCKER transforms lockers into solutions

ALSANIT introduces innovative solutions in the field of lockers with smart locks, enabling electronic control over them.

Thanks to cooperation with the renowned brand SMART LOCKER, representing the most advanced intelligent locking system available on the market, we can confidently offer this solution to our customers.

SMART LOCKER stands out not only for its ease of use but also for its rich configuration options, ensuring easy management and convenient use.



The possibility of integration for any ALSANIT locker system



Full service including installation and training



The ability to integrate with the client's database



The ability to customize the software to individual needs

SMART LOCKER
is an intelligent
locker system
that introduces a
new era of facility
management.

### Smart Lockers



### Modern companies and institutions are choosing SMART LOCKER

- Receive all your parcels from any carrier in one place.
- Effortlessly dispense workwear or distribute mail.
- Exchange documents or keys using easily managed lockers.
- Reduce costs by flexibly assigning users to lockers in the changing room.
- Control the circulation of tools or electronic equipment.
- Earn money by selling oversized items in hospitals, sports facilities, etc.

### **Examples of applications by industry**

	INDUSTRIES									
	OFFICES	OFFICES SCHOOLS STORES PHARMACY FACTORIES SPORTS LOGISTICS SHIPMENTS HEALTHCARE								GASTRONOMY
FUNCTIONS				1+						
STORAGE	~	<b>~</b>				~		~	~	<b>~</b>
DISPENSE	~	<b>~</b>	~	~	<b>~</b>	~	~	~		
DROP OFF / PICK UP	~	~	~		~		~		~	
VENDING	~		~	~		~		~	~	<b>~</b>
CLOAKROOM	~	~	~		~	~	~	~	~	<b>~</b>





### Flexible configuration of Smart Lockers

#### Available identification methods

Users can open lockers using the mobile application, website, QR code, RFID card, PIN code, or access screen.

### One locker, many functions

Lockers have versatile applications and can serve multiple functions simultaneously. They can be used interchangeably by employees, guests, package delivery personnel, and facility managers. Each compartment can be individually configured for a different scenario.



### Smart Lockers



#### Earn with Smart Lockers:

- Limited personnel costs.
- Reduced costs of used tools thanks to identification of take outs.
- Renting lockers can be charged, from first hour or after exceeding a certain time.
- Possibility of locker reservation ONLINE (concerts, theaters, etc.).
- · Possibility of selling items.
- 24/7 access.

### Mobile application that offers numerous possibilities:



Locker status



**ONLINE** payment



Location



**QR** codes



General status



Statistics and charts



Settings and configuration



Company / user data

Rent a locker within 30 sec. and open it with your phone.







# CONTRACT FURNITURE

With our furniture lines, we can comprehensively furnish any interior. You don't have to look for multiple suppliers. ALSANIT - one supplier for your investment.



### Representative, modern, modular.

Thanks to a comprehensive approach to equipping facilities, ALSANIT offers the possibility of creating receptions that will be consistent with the entire project of the investment.

available colors





### **Reception DRAVA**

#### MFC

18 mm

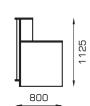
table of content

**←** back

Spaciousness not only in form

Receptions with a simple shape, which strength lies in the use of three-dimensional cladding.

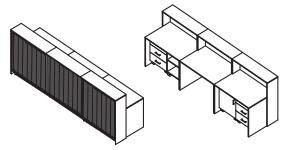




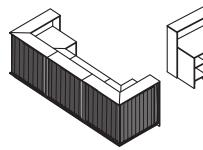


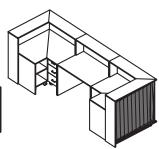











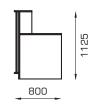


### **Reception VARTA**

### The industrial visual effect.

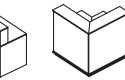
Receptions where a metal mesh is used as a decorative element. It has a loft and industrial character.

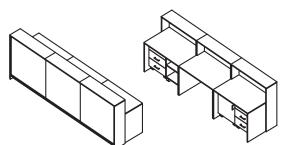









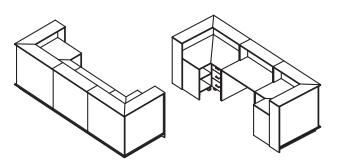




### MFC

18 mm





### **Reception REGA**

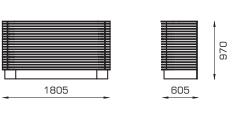
### HPL + MFC

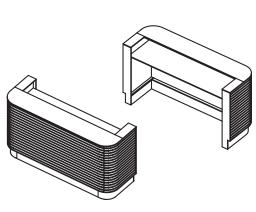
(10 mm

18 mm

### Gentle and delicate shape

The form of the reception desk is a treat for demanding projects where attention to detail is paramount.






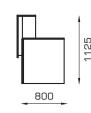


### **Reception VISTU**

### Go for contrast

Receptions created from two contrasting blocks in color and size. Simple in form, striking in appearance.

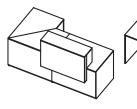




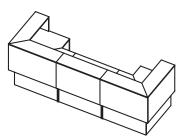











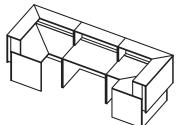




18 mm







### **Reception SAN**

### HPL

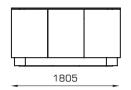
table of content



10 mm

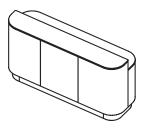
### Smooth lines and lack of sharp angles

The quintessence of simplicity and functionality. The possibility of adjusting the height of the countertop.







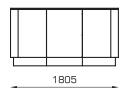




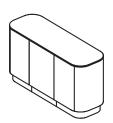
### **Reception SONA**

### Avant-garde touch

Reception desk designed for unique interiors. The possibility of using materials with different patterns and structures.







**HPL** 

10 mm





### Tables with various shapes and bases.

Diverse in shape and colors, sturdy and elegant. They will fit into any interior from an office to a fitness club. Available in configurations with wooden and metal legs.

available colors







# Upholstered chairs and sofas are an elegant addition to any room.

Upholstered furniture features a versatile design, suitable for prestigious interiors like hotel lobbies as well as eclectic, modern facilities.

The decors are determined individually



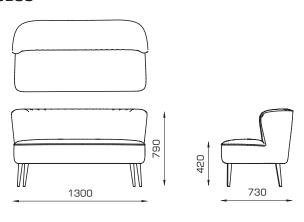
### **KLUBE**



### COMFY

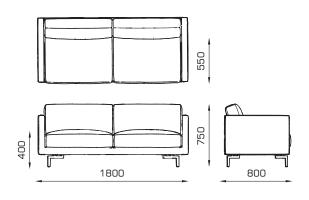


### **KLUBSO**



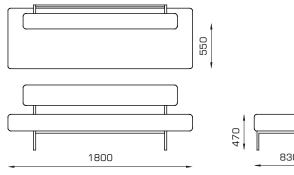


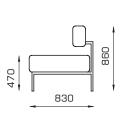
### **SOFIE**





### SITON









**GRIDO** offers an infinite palette of possibilities, allowing you to create unique spaces.

Fast assembly combined with aesthetic design makes the modular shelving system possible to adapt to the interior style or function it is intended for.

available colors

page 173



### **GRIDO** modular shelving

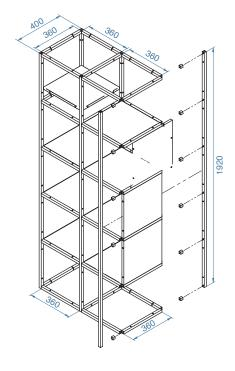
MFC

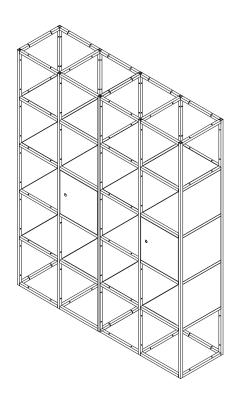
18 mm



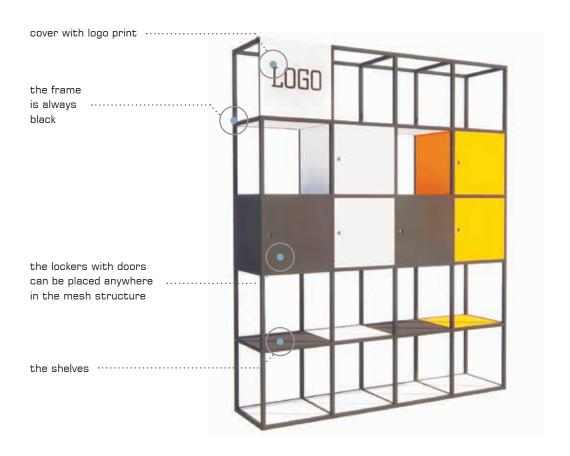
### Continuous effect without "double" profiles

Easy installation and re-arrangement.





### **Example configuration**





### Easy assembly, universal application.

Functional shelves and cabinets serve not only for storage but also help in arranging stylish changing rooms, sports facilities, gyms, fitness clubs, offices, and workplaces. They are very versatile in their application and easy to assemble.

available colors

page 173



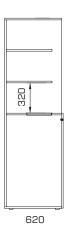


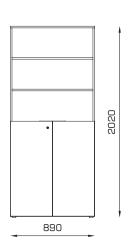


18 mm



🔀 contact



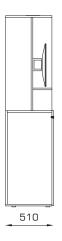


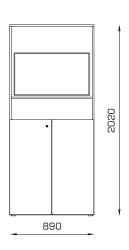


**S2** 

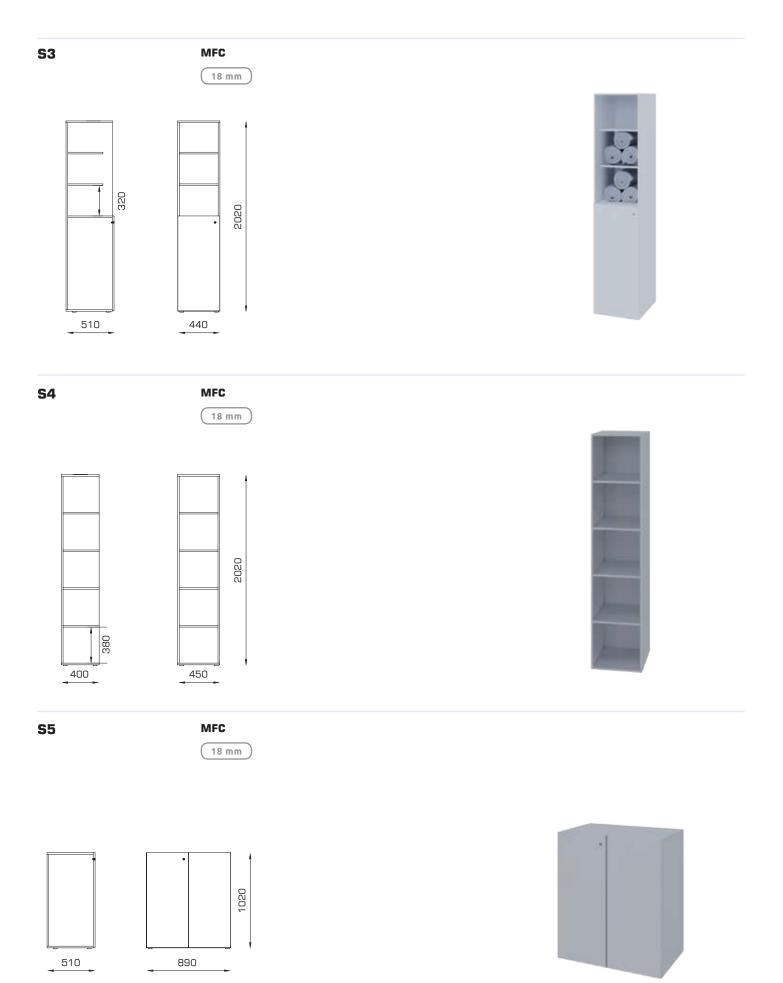
MFC

18 mm













### Elegant zoning of spaces in open-plan areas.

Partitions allow for easy arranging and dividing of space. Thanks to their lattice construction, they are light and subtle. This innovative solution has an extraordinary character.

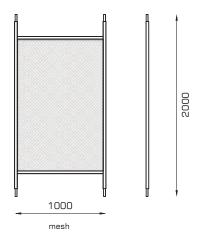
available colors



### **Partitions ALLEN**

Delicate metal mesh.





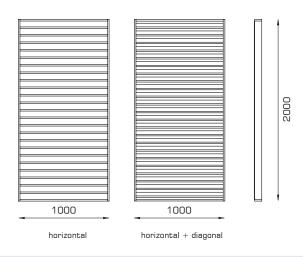


### **Partitions WOODY**

Inspired by sun shading panels.



18 mm









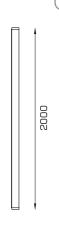
### MFC


28 mm





vertical + diagonal









### Wall coverings that protect and decorate walls.

Produced in multiple sizes for the easiest fitting and assembly.

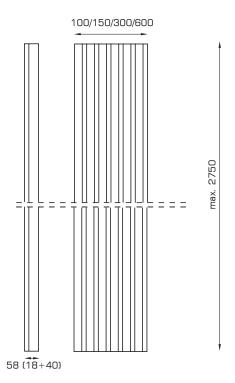
available colors

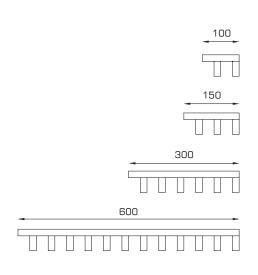
page 173



### Carefully crafted in every detail.

An impressive wall finishing option.






### **Example configurations**











white on white





wood on white



Small countertops designed for placing hair dryers, straighteners, and other small accessories.

Essential in every sports facility. Simple in design, with integrated mirror and a hole for hairdryer placement. A wide range of colors allows for matching with other interior elements.

available colors

page 173



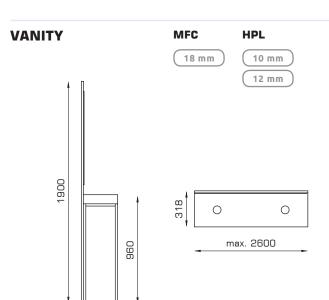




table of content









**VANLEG** 



**VANUPP** 







# TOILET

We are the biggest Polish cubicle producer our products are most durable and set the market standards.



# The SOLARI system is the perfect combination of durability and aesthetics at the best price.

Due to its versatility, it is the most popularly purchased sanitary cabin system in  $\ensuremath{\mathsf{Poland}}$ 



# **SOLARI**

### SOLARI cubicles made of hpl / mfc / sp

### Available in:

MFC - Laminated chipboard

HPL - High Pressure Laminate

SP - Sandwich panels

### **Description:**

The SOLARI cubicle system is a solution designed with users in mind, emphasizing both functionality and economy. For this purpose, ALSANIT designers have developed fittings using durable and aesthetic materials such as polyamide and aluminum.

The SOLARI system has become extremely popular and quickly gained the position of a bestseller among sanitary cubicle systems. It holds necessary approvals and certifications for industry.

Our systems have a CE certificate recognized throughout the EU.

The SOLARI system has been prepared for easy and quick self-assembly. All necessary instructions are included in the



Protected design 64932 (knob-lock)







hinges with gravity self-closing



very high durability



tailor made to individual dimensions





Best selling system in **Poland** 



**CE** certificate valid throughout the European Union



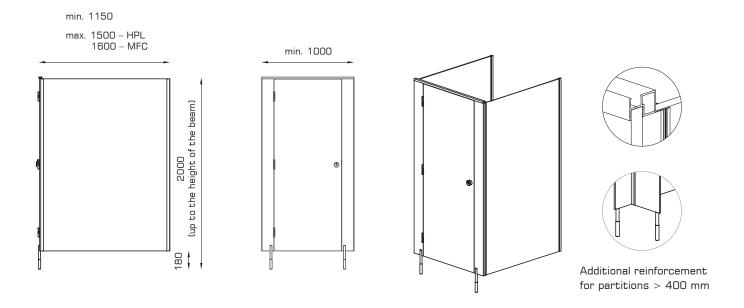
Fittings developed by **ALSANIT** are manufactured in Poland at the company headquarters



**Production on CNC** machines ensures precision and short lead times



### Standard dimensions



### Standard equipment





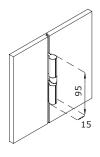
**SOLARI** 

### **SOLARI** construction details

### **Construction details:**

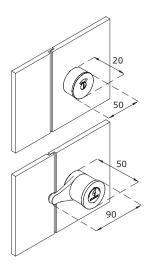
### Hinges

- tested durability: 200,000 open/close cycles
- typically for ALSANIT, mounting to narrow edges of boards
- aluminum body with polyamide insert
- gravity self-closing
- first lubrication needed after several years of use
- optionally hinges for internal doors not visible from the outside



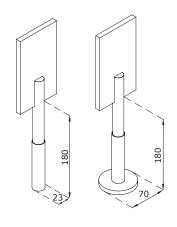
#### Knob-locks

- classic ALSANIT knob-locks made of aluminum and polyamide
- no maintenance required
- emergency opening possibility
- universal for left/right doors
- bolt rotation angle of  $180^{\circ}$
- white-red occupancy indicator



### Support-legs

- aluminum with a stainless steel core
- for 10-18 mm panels mounted to the side of the panel, for 28 mm and thicker panels screwed into the core of the panel
- quick installation, only one hole in the floor for the bracket
- adjustment range +/- 20 mm
- optionally, a rosette mounted on two dowels, covered with a plate







### Types of panels available for the system:

#### MFC

Laminated chipboard

18 mm

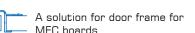
28 mm

MFC is compressed under high temperature and pressure using binding agents with wood chips. The top layer is a decorative melamine coating.

- · edges are finished with durable edging using HOT-AIR technology (glueless)
- suitable for rooms with normal humidity

Fire classification: Ds1d0







Support leg mounted frontally for 18 mm boards



Support leg screwed into the core for 28 mm boards



Top-mounted beam



Wall and partition mounting

### HPL

High pressure laminate

10 mm

12 mm

HPL (High Pressure Laminate) - cellulose fibers saturated with resin and compressed under high pressure. The material is 100% waterproof and its properties are consistent throughout the entire board cross-section.

- · milled edges-black core of the board is visible
- · for rooms with high humidity

Fire classification:

Cs2d0 - 10 mm, Bs1d0 - 12 mm (option)



A solution for door frame for HPL boards



Support leg mounted frontally



Top-mounted beam



Wall and partition mounting

Sandwich panels

( 36 mm )

Panels with a total thickness of 36 mm - feature an aluminum frame filled with foamed polystyrene, 28 mm thick, with outer layers consisting of 4 mm HPL.

- · excellent rigidity and aesthetics
- ideal for full-height installations
- provide the best soundproofing

Fire classification: Es1d0



A solution for door frame for SP boards



Support leg screwed into the core



Rear-mounted beam



Possibility of using a handle




**SOLARI** 

Concealed mounting for walls and partitions



# Beauty, prestige, precision - these are the key features of the PERSEI system.

We have achieved them through the highest quality fittings specially designed by  $\ensuremath{\mathsf{ALSANIT}}$  's engineers.



# **PERSEI**

### PERSEI cubicles made of hpl / mfc / sp

### Available in:

MFC - Laminated chipboard

HPL - High Pressure Laminate

SP - Sandwich panels

### **Description:**

Brushed steel has become a popular element in modern architecture. The PERSEI system, specially designed by ALSANIT's engineers, features ergonomic and elegant fittings with a brushed steel finish.

This versatile system is compatible with various types of panels. Aluminum profiles with a delicate design securely hold the structure together, providing rigidity while maintaining a sense of exceptional lightness. The PERSEI system is an excellent choice for projects where elegance and functionality go hand in hand. The

reinforcing headrail is typically concealed behind the cabin doors, adding elegance and aesthetics to the fronts.

The system can be installed independently according to the provided instructions or with the assistance of an authorized AL-SANIT installation team, ensuring convenience and confidence in proper assembly.



D\_ tailor made to individual dimensions





CE certificate valid throughout the European Union



Fittings with a brushed steel finish



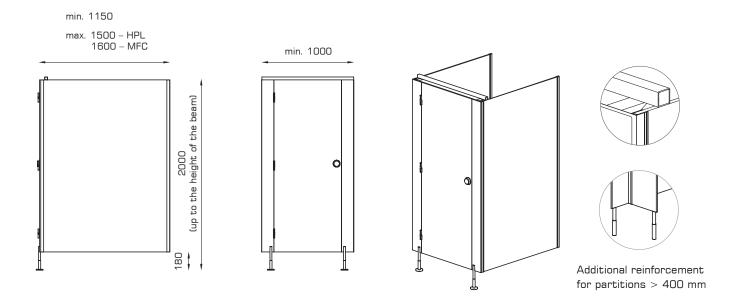
Fittings developed by ALSANIT are manufactured in Poland at the company headquarters



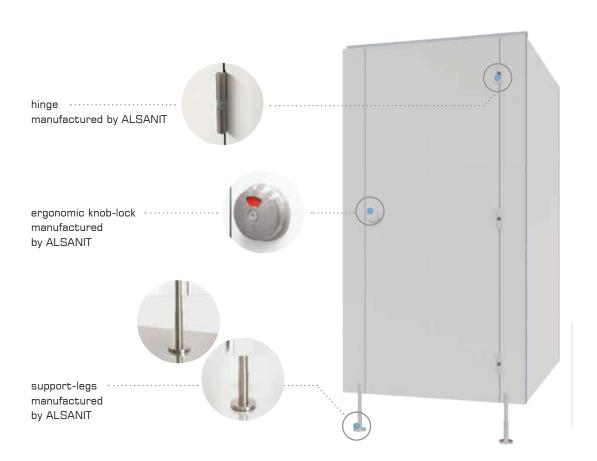
Production on CNC machines ensures precision and short lead times



### Standard dimensions



### Standard equipment



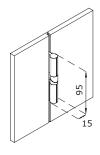


### **PERSEI** construction details

### Construction details:

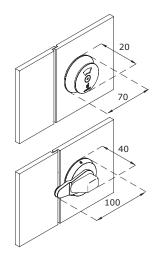
### Hinges

- tested durability: 200,000 open/close cycles
- typically for ALSANIT, mounted to narrow edges of panels
- made of brushed steel with a polyamide insert
- gravity self-closing
- minimalist appearance
- optionally hinges for internal doors not visible from the outside



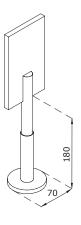
### Knob-locks

- elegant, ergonomic and highly durable
- emergency opening capability
- universal for left/right doors
- bolt rotation angle of 360°
- "click" every 90°
- easy to use, including for individuals with disabilities
- white-red occupancy indicator



### Support-legs

- made of brushed steel
- ensure easy leveling of partitions
- for 10-18 mm boards mounted to the side of the board, for 28 mm and thicker boards screwed into the core
- adjustment range +/- 20 mm
- rosette mounted on two dowels, covered with a plate







### Types of panels available for the system:

#### MFC

Laminated chipboard

18 mm

28 mm

MFC is compressed under high temperature and pressure using binding agents with wood chips. The top layer is a decorative melamine coating.

- edges are finished with durable edging using HOT-AIR technology (glueless)
- suitable for rooms with normal humidity

Fire classification: Ds1d0





A solution for door frame for MFC boards



Support leg mounted frontally for 18 mm boards



Support leg screwed into the core for 28 mm boards



Rear-mounted



Wall and partition mounting

#### HPL

High pressure laminate



(12 mm

HPL (High Pressure Laminate) - cellulose fibers saturated with resin and compressed under high pressure. The material is 100% waterproof and its properties are consistent throughout the entire board cross-section.

- milled edges-black core of the board is visible
- for rooms with high humidity

Fire classification:

Cs2d0 - 10 mm, Bs1d0 - 12 mm (option)





A solution for door frame for HPL boards



Support leg mounted frontally



Rear-mounted beam



Wall and partition mounting

#### SF

Sandwich panels

(36 mm)

Panels with a total thickness of 36 mm - feature an aluminum frame filled with foamed polystyrene, 28 mm thick, with outer layers consisting of 4 mm HPL.

- · excellent rigidity and aesthetics
- ideal for full-height installations
- provide the best soundproofing

Fire classification: Es1d0





A solution for door frame for SP boards



Support leg screwed into the core



Rear-mounted beam



Possibility of using a handle




Concealed mounting for walls and partitions



# **AQUARI** is a combination of an innovative **SAFE FINGERS** solution and exceptional design.

A universal system showcasing classic elegance derived from simple lines created by aluminum profiles.



# **AQUARI**

### AQUARI cubicles made of hpl / mfc

### Available in:

MFC - Laminated chipboard
HPL - High Pressure Laminate

### **Description:**

The AQUARI system is proof that innovation in the field of sanitary cabins is possible. AQUARI represents an approach to our previously developed products - continuous improvement aimed at delivering leading solutions.


The most intriguing element of the AQU-ARI system is the hinge hidden in the door frame profile. This solution ensures an aesthetic appearance and protects against potential collisions - finger trapping between the door leaf and the frame. The cabin support is mounted in line

with the frame profiles, creating a cohesive and harmonious whole. The AQUARI system is a combination of the highest quality materials, innovative solutions, and original design. These solutions have been patent protected.



Patent P. 425699 (hidden hinge)











Patented Safe Fingers solution



CE certificate valid throughout the European Union



Aluminum fittings



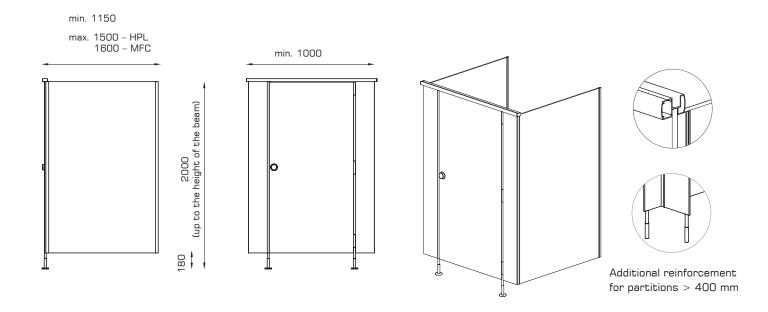
Fittings developed by ALSANIT are manufactured in Poland at the company headquarters



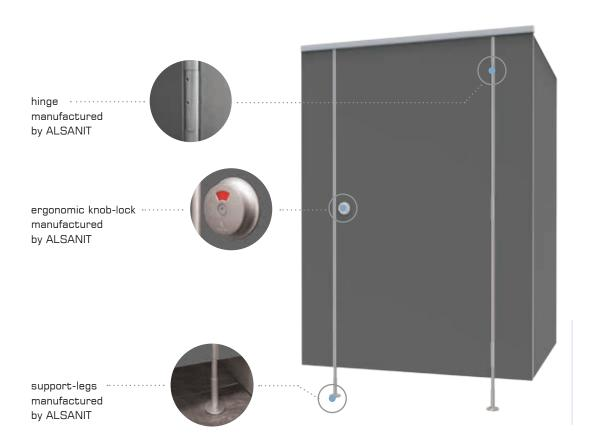
Production on CNC machines ensures precision and short lead times

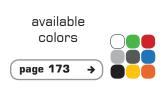


### Standard dimensions




### Standard equipment

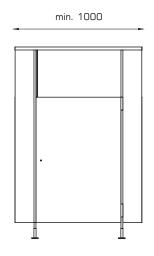


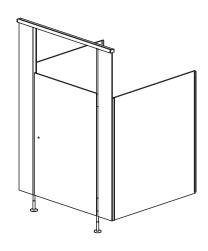


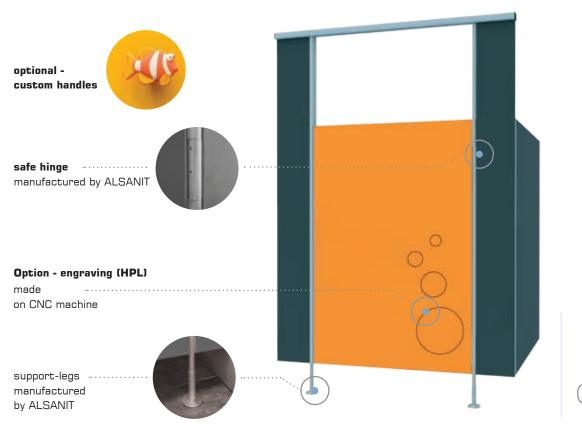
### AQUARI high columns

### Standard dimensions







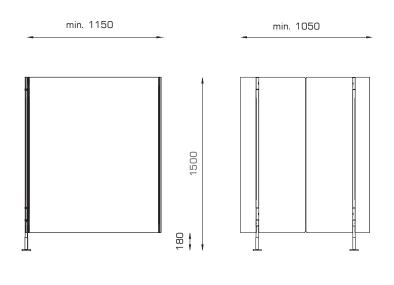


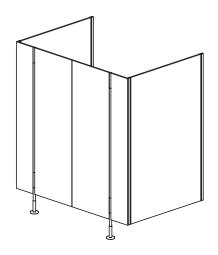


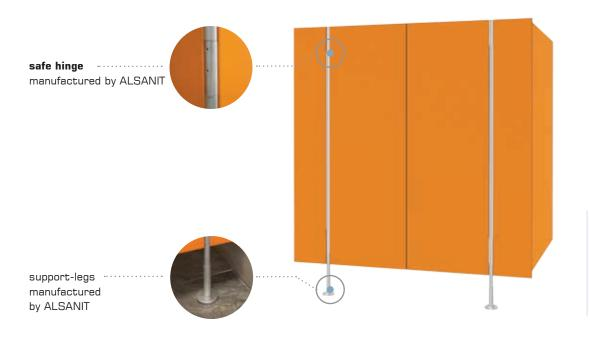
### AQUARI saloon



### Standard dimensions







available colors

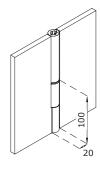
page 173

### **AQUARI** construction details

### Construction details:

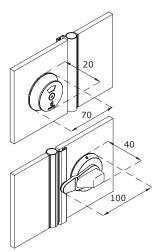
### Hinges

- "safe fingers" system protects fingers from being pinched
- tested durability: 200,000 open/close cycles
- hidden in aluminum profiles
- minimalist appearance
- with gravity self-closing function



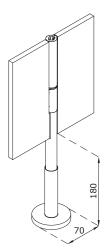
#### Knob-locks

- · aluminum finish
- emergency opening capability
- universal for left/right doors
- Bolt rotation angle of  $360^{\circ}$
- "click" every 90°
- easy to use, also for disabled individuals
- white-red occupancy indicator
- optionally available in preschool cabins



### Support-legs

- mounted in the door frame profile in line with the hinges
- ensure easy leveling of partitions
- aluminum with a stainless steel core
- adjustment range +/- 20 mm
- rosette mounted on two dowels, covered with a plate







#### Types of panels available for the system:

#### MFC

Laminated chipboard

18 mm

MFC is compressed under high temperature and pressure using binding agents with wood chips. The top layer is a decorative melamine coating.

- edges are finished with durable edging using HOT-AIR technology (glueless)
- suitable for rooms with normal humidity

Fire classification: Ds1d0





A solution for door frame



Integrated support leg with the profile



Top-mounted beam (in saloon cubicles - no beam)

#### HPL

High pressure laminate

10 mm

12 mm

HPL (High Pressure Laminate) - cellulose fibers saturated with resin and compressed under high pressure. The material is 100% waterproof and its properties are consistent throughout the entire board cross-section.

- milled edges-black core of the board is visible
- · for rooms with high humidity

Fire classification:

Cs2d0 - 10 mm, Bs1d0 - 12 mm (option)





A solution for door frame



Integrated support leg with the profile



Top-mounted beam (in saloon cubicles - no beam)

# "Safe fingers" solution

We have developed a unique solution which involves placing the hinge mechanism inside closed profiles to provide additional protection for hands from injury. The features of the system are summarized below:

- hinges are hidden within the door frame profiles, preventing fingers from being trapped between the door leaf and the frame,
- the hinge self-closing does not have a spring that could hit a child when the door is pulled,
- doors close due to gravity force an extremely safe and reliable solution,
- this solution has been filed for patent protection and is produced exclusively by ALSANIT in Poland.





# We offer the LIFT system to clients who do not use standard solutions.

So that each room has its own unique, difficult-to-replicate style.



# LIFT

# LIFT cubicles made of mfc / hpl / sp

#### Available in:

MFC - Laminated chipboard

HPL - High Pressure Laminate

SP - Sandwich panels

#### **Description:**

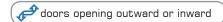
The LIFT cabins are a unique architectural solution for sanitary spaces where design plays a crucial role. LIFT is a line of cabins characterized by a recessed leg and an invisible reinforcing profile. From the front, this creates the impression that the cabins are suspended in the air, inspiring the name of this unique system.

LIFT cabins offer not only aesthetics but also solidity and durability, guaranteeing long-term use and maintaining an elegant appearance for many years.

The visual consistency of the project concept and the emphasis on cleanliness and hygiene are key elements that translate into positive user experiences.

The effect of floating cabins perfectly complements the prestige and elegance of facilities such as office buildings, hotels, or shopping centers. It is an excellent solution wherever interiors require exceptional style and a unique character.








hinges with gravity self-closing



very high durability



tailor made to individual dimensions





Impressive impression of lightness



**CE** certificate valid throughout the European Union



Fittings with a brushed steel finish



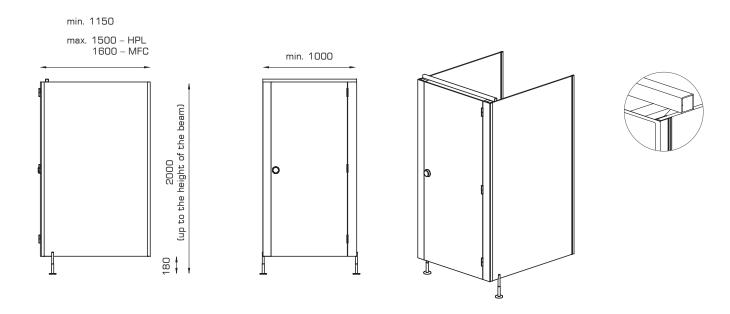
Fittings developed by **ALSANIT** are manufactured in Poland at the company headquarters



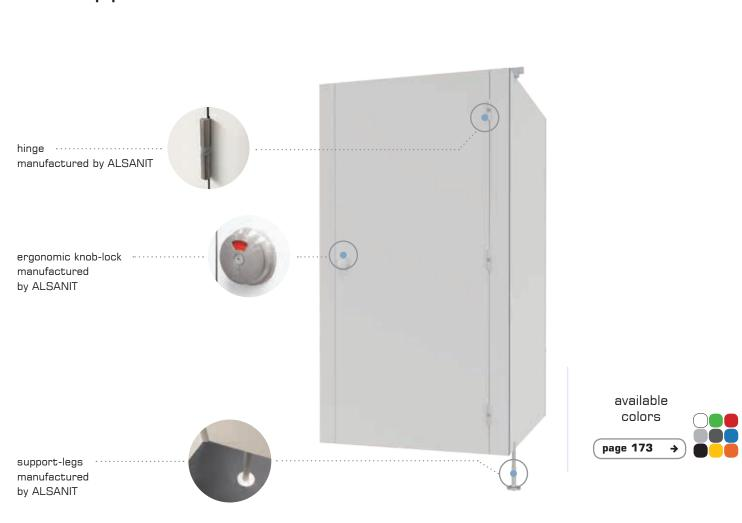
**Production on CNC** machines ensures precision and short lead times



#### Standard dimensions



#### Standard equipment

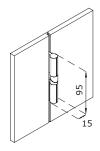


## LIFT construction details

#### Construction details:

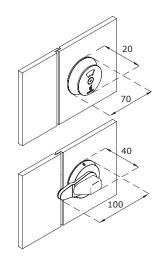
#### Hinges

- tested durability: 200,000 open/close cycles
- typically for ALSANIT, mounted to narrow edges of panels
- made of brushed steel with a polyamide insert
- gravity self-closing
- minimalist appearance
- optionally hinges for internal doors not visible from the outside



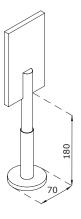
#### Knob-locks

- elegant, ergonomic and highly durable
- emergency opening capability
- universal for left/right doors
- bolt rotation angle of  $360^{\circ}$
- "click" every 90°
- easy to use, including for individuals with disabilities
- white-red occupancy indicator



#### Support-legs

- "hanging" cubicle effect
- made of brushed steel
- ensure easy leveling of partitions
- for 10-18 mm boards mounted to the side of the board, for 28 mm and thicker boards screwed into the core
- adjustment range +/- 20 mm
- rosette mounted on two dowels, covered with a plate







## Types of panels available for the system:

#### MFC

Laminated chipboard

18 mm

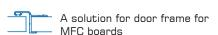
28 mm

MFC is compressed under high temperature and pressure using binding agents with wood chips. The top layer is a decorative melamine coating.

- edges are finished with durable edging using HOT-AIR technology (glueless)
- suitable for rooms with normal humidity

Fire classification: Ds1d0







Support leg mounted on a partition wall



Rear-mounted heam



Wall and partition mounting

#### HPL

High pressure laminate

10 mm

12 mm

HPL (High Pressure Laminate) - cellulose fibers saturated with resin and compressed under high pressure. The material is 100% waterproof and its properties are consistent throughout the entire board cross-section.

- milled edges-black core of the board is visible
- · for rooms with high humidity

Fire classification: Cs2dO - 10 mm, Bs1dO - 12 mm (option)



A solution for door frame for HPL boards



Support leg mounted on a partition wall



Rear-mounted beam



Wall and partition mounting

#### SF

Sandwich panels

(36 mm)

Panels with a total thickness of 36 mm - feature an aluminum frame filled with foamed polystyrene, 28 mm thick, with outer layers consisting of 4 mm HPL.

- excellent rigidity and aesthetics
- ideal for full-height installations
- provide the best soundproofing

Fire classification: Es1d0



A solution for door frame for SP boards



Support leg screwed into the core



Rear-mounted beam



Possibility of using a handle




Concealed mounting for walls and partitions



**ALTUS**, full-height sanitary partitions that improve user comfort and the aesthetics of the room.

Optimally utilize available space, organizing it and improving its usability.



# **ALTUS**

## **ALTUS** full-height cubicles

#### Available in:

MFC - Laminated chipboard
HPL - High Pressure Laminate

SP - Sandwich panels

#### **Description:**

Full-height toilet cabins are becoming increasingly popular because they not only guarantee privacy but also allow for better coherence between sanitary interiors and the overall appearance of the building. This makes this type of WC cubicles increasingly applicable in newly constructed facilities.

The design of full-height cabins is executed considering the space and character of the rooms. However, proper preparation and finishing of the rooms before in-

stallation are important, as this system is entirely prepared at the ALSANIT factory and maintains small dimensional tolerances. Any deviations from the specified dimensions may hinder installation.

Due to its proven construction and high-quality materials, the ALTUS system performs excellently in restrooms with high traffic volume.















#### Full-height cabins



CE certificate valid throughout the European Union



Fittings with a brushed steel finish



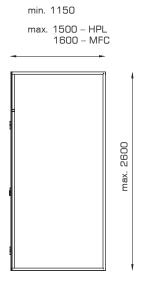
Fittings developed by ALSANIT are manufactured in Poland at the company headquarters

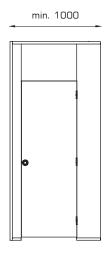


Production on CNC machines ensures precision and short lead times



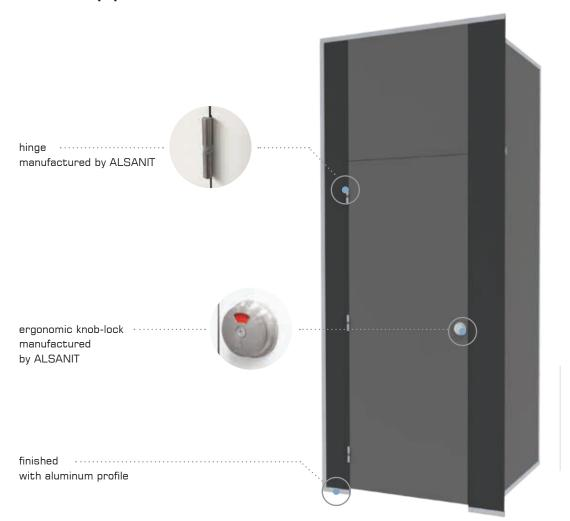
#### Standard dimensions







#### Standard equipment



available colors

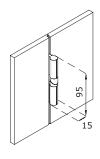
page 173

## **ALTUS** construction details

#### Construction details:

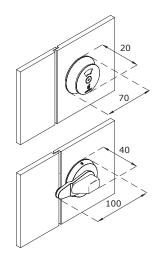
#### Hinges

- tested durability: 200,000 open/close cycles
- typically for ALSANIT, mounted to narrow edges of panels
- made of brushed steel with a polyamide insert
- gravity self-closing
- minimalist appearance
- optionally hinges for internal doors not visible from the outside



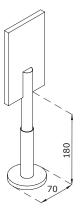
#### Knob-locks

- elegant, ergonomic and highly durable
- emergency opening capability
- universal for left/right doors
- bolt rotation angle of  $360^{\circ}$
- "click" every 90°
- easy to use, including for individuals with disabilities
- white-red occupancy indicator



#### Support-legs (Optionally)

- made of brushed steel
- ensure easy leveling of partitions
- for 10-18 mm boards mounted to the side of the board, for 28 mm and thicker boards screwed into the core
- adjustment range +/- 20 mm
- rosette mounted on two dowels, covered with a plate







### Types of panels available for the system:

#### **MFC**

Laminated chipboard

18 mm

28 mm

MFC is compressed under high temperature and pressure using binding agents with wood chips. The top layer is a decorative melamine coating.

- edges are finished with durable edging using HOT-AIR technology (glueless)
- suitable for rooms with normal humidity

Fire classification: Ds1d0





A solution for door frame for MFC boards



Rear-mounted



Wall and partition mounting



Optionally Support leg mounted frontally for 18 mm boards



Optionally Support leg screwed into the core for 28 mm boards

#### HPL

High pressure laminate

10 mm

12 mm

HPL (High Pressure Laminate) - cellulose fibers saturated with resin and compressed under high pressure. The material is 100% waterproof and its properties are consistent throughout the entire board cross-section.

- milled edges-black core of the board is visible
- · for rooms with high humidity

Fire classification:

Cs2d0 - 10 mm, Bs1d0 - 12 mm (option)





A solution for door frame for HPL boards



Rear-mounted beam



Wall and partition mounting



Optionally Support leg mounted frontally

#### SI

Sandwich panels

36 mm

Panels with a total thickness of 36 mm - feature an aluminum frame filled with foamed polystyrene, 28 mm thick, with outer layers consisting of 4 mm HPL.

- · excellent rigidity and aesthetics
- ideal for full-height installations
- provide the best soundproofing

Fire classification: Es1d0





A solution for door frame for SP boards



Rear-mounted beam



Concealed mounting for walls and partitions



Possibility of using a handle



Optionally Support leg screwed into the core



VITRAL perfectly fits into the trends of 21st-century architecture, where glass plays a key role.

Fittings refined in every detail complement the prestigious appearance.



# **VITRAL**

# VITRAL cubicles made of glass

#### Available in:

**GLASS** - Tempered glass

Optionally - partitions made of HPL

#### **Description:**

VITRAL cabins are perfectly suited for exclusive interiors, providing an exceptional visual effect. They are made of double-layered, tempered glass, which is further laminated, allowing for color customization. The tempering process ensures aesthetics and safety, as the doors become hard and resistant to damage.

We understand that the devil is in the details, so all metal elements of cabins are precisely manufactured on our CNC machines. As a result, VITRAL cabins are characterized not only by high aesthetics but also by excellent quality of workmanship.

It is worth noting that preparing the rooms for the installation of these cabins is crucial to achieve the best results. We recommend early contact and utilizing the support of the ALSANIT team during the planning and implementation stages. Glass enclosures require special attention to ensure an impressive end result.



only Torx screws are used





hinges with gravity self-closing



very high durability



tailor made to individual dimensions





The most prestigious solutions



Aluminum fittings



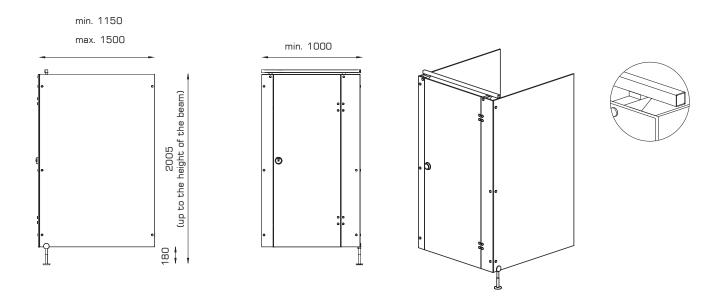
Fittings developed by **ALSANIT** are manufactured in Poland at the company headquarters



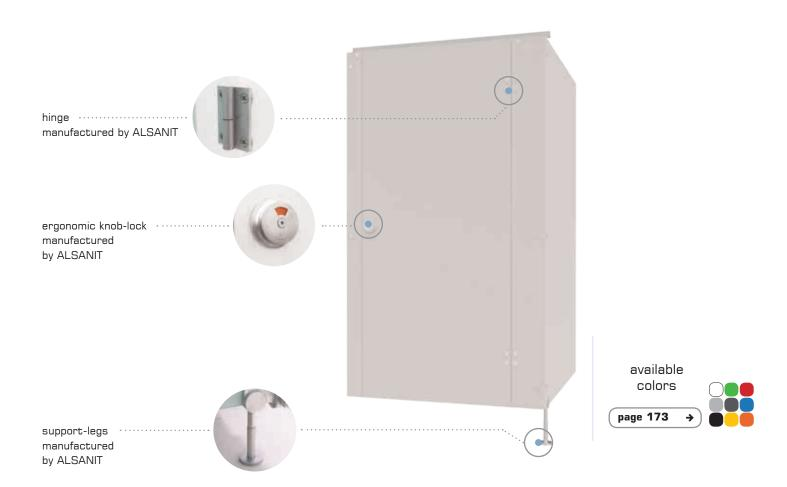
**Production on CNC** machines ensures precision and short lead times



#### Standard dimensions



#### Standard equipment

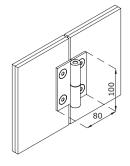


## VITRAL construction details

#### Construction details:

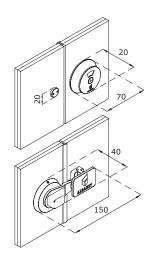
#### Hinges

- front / rear mounted
- gravity self-closing
- durability: 200,000 open/closed cycles
- minimalist appearance



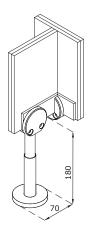
#### Knob-locks

- elegant, ergonomic and highly durable
- emergency opening capability
- universal for left/right doors
- bolt rotation angle of 360°
- "click" every 90°
- easy to use, including for individuals with disabilities
- white-red occupancy indicator



#### Support-legs

- effect of "hanging" cabins
- recessed 15 cm into the cabin
- ensure easy leveling of partitions
- adjustment range +/- 20 mm to the
- rosette mounted on two dowels, covered with a plate







#### Panels available for the system:

#### VITRAL - a unique system for exceptional interiors

#### GLASS

Tempered glass

(10 mm) 12 mm

Tempered glass available in a wide range of RAL colors. To ensure the highest quality of cabins, we use laminated glass. Each panel is constructed with two sheets.

- milled edges
- suitable for rooms with normal and high humidity
- possibility of custom graphics

ALSANIT has the necessary expertise and machinery to offer such sophisticated solutions as the VITRAL system.

All metal fttings of the cabins are manufactured on our CNC machines. This ensures that VITRAL cabins have a unique character and are meticulously crafted in every aspect.





A solution for door frame



Support leg mounted on the partition wall



Rear-mounted beam



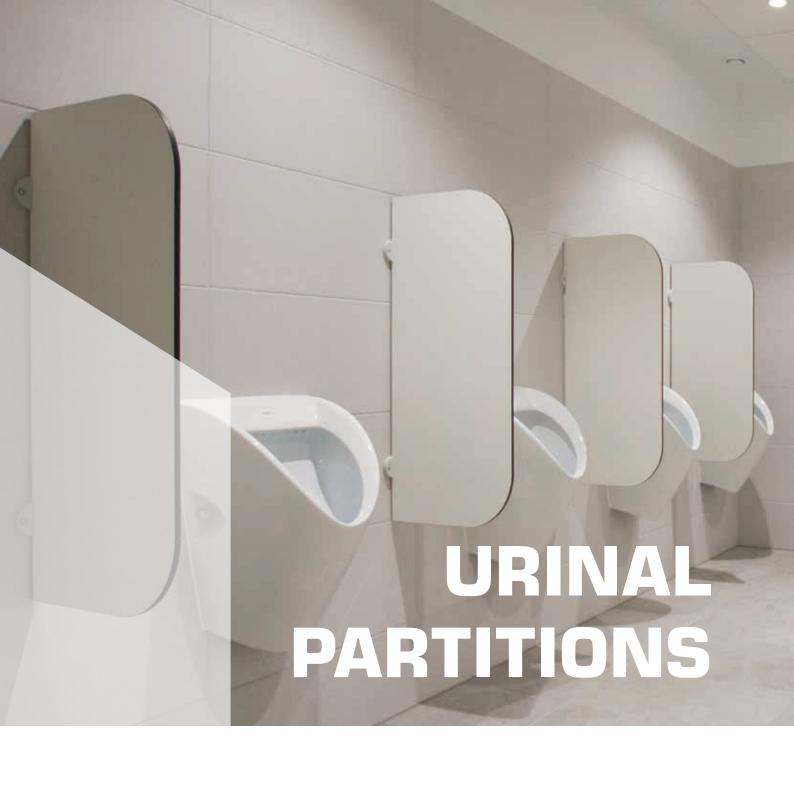
Wall and partition mounting with L brackets







**VITRAL** 




By using an aluminum rosette, we achieved an effect of exceptional lightness.

ALSANIT urinal partitions are installed using rosettes, eliminating the need for support legs.

available colors

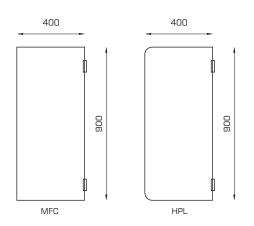
page 173





#### **Urinal partitions**

- Powder-coated rosette in a color close to RAL 7035
- Easy installation
- Minimalist appearance












# HPL BUILINS

HPL panels are waterproof and exceptionally durable, making them increasingly popular in architecture and furniture. We have been working with them for over 20 years.



Shower cubicles produced by ALSANIT are aesthetic, practical, and durable.

Thanks to the use of durable, and fully waterproof materials, ALSANIT shower cubicles are an investment for many years. Showers are typically made basing on the SOLARI system fittings.

available colors

page 173



#### • easy and fast installation

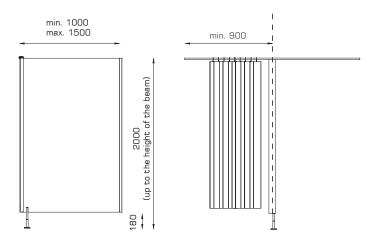
• curtain included

#### HPL

10 mm



table of content





#### Showers "T" i "F"

- additional space for storing clothes
- curtain included

# min. 1000 max. 1500 min. 900

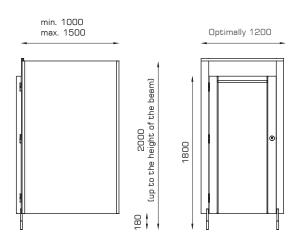
#### HPL

10 mm



#### Showers with doors

- doors reinforced with ribs approximately 80 mm wide
- round profile for clothes or towel between the ribs



#### HPL

10 mm

12 mm






# Sink countertops are an important element of restroom furnishings.

Due to the direct exposure to water, they need to be made of durable materials and properly installed.

available colors

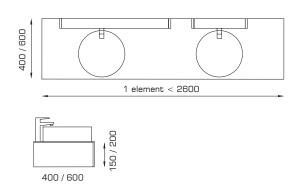
page 173

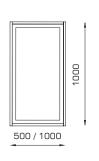




#### Vanity tops

- preparation for sink installation
- all visible edges routed
- need for panel joining for countertops longer than 2600 mm
- optionally additional mirror frames matching countertops





#### HPL

10 mm





Fast mounted and aesthetically pleasing wall claddings designed for large surfaces.

TECHNOWALL is a fully proprietary system of wall claddings with quick access to installations located behind them.

available colors

page 173



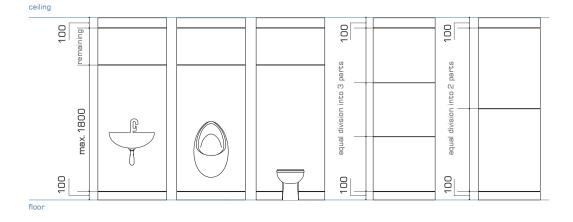
#### table of content

**←** back


#### **TECHNOWALL** wall claddings

#### HPL






#### Installation:




1. Level and mount the bottom profile to the floor.



2. Place the steel frames for cladding on the profile, align, and attach them to the masonry wall.



Connect the frames with "shadow" panels. Mount masking panels at the bottom and top.



 Fit the cladding panels up to the height of the utilities and fixtures. For the cladding where fixtures will be installed, cut openings for the connections/fixtures.



5. Secure and connect the fixtures to the cladding.



6. Install the remaining cladding.



#### Together, we create your dream interiors.


With our rich range of materials and decors, we create practically unlimited design and arrangement possibilities.



# **COLORS**









#### The STOCK version - at no extra cost

Take advantage of our extensive stock collection of available HPL, MFC, and GLASS, as well as metal paint, and configure furniture at no extra cost. There are countless configuration possibilities.



#### The EXTENDED Version - extra charge

If you would like to have the furniture bodies made in colors other than those originally designated for bodies, there is an additional surcharge of +15%.



# **BESPOKE Version - custom color scheme upon individual** request


In addition to non-standard board colors, we can also enrich the project with graphics or decals. If you wish for colors not available in our warehouse collection, you can choose any board color, paint, or decor from the available palette, and we will order it for you.

 ${\sf HPL}+{\sf MFC}$  - available from the ALSANIT board suppliers' collections PAINT FOR METAL + GLASS - available from the RAL color collection

## **COLORS** stock collection









LOCKERS

CUBICLES

(CONTRACT FURNITURE)




the color range is also available in the HIGH GLOSS version





\* sample colors

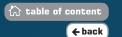
# CONTACT





Alsanit Sp. z o.o. ul. Wieleńska 2, 64-980 Trzcianka, POLSKA

+48 67 253 23 60 export@alsanit.eu www.alsanit.eu



# WE OPERATE AND DELIVER WORLDWIDE. WE LOOK FOR BUSINESS PARTNERS. CONTACT OUR SALES DEPARTMENT FOR COOPERATION DETAILS.

#### **EUROPE**



northern reg. north@alsanit.eu +48 453 039 919



southern reg. south@alsanit.eu +48 453 039 919



western reg. west@alsanit.eu +48 662 138 120



central reg. dach@alsanit.eu +48 600 985 436

#### **DOMESTIC**

main contact alsanit@alsanit.pl +48 67 253 23 60



eastern reg. wschod@alsanit.pl +48 728 881 841



western reg. zachod@alsanit.pl +48 533 501 130



central reg. centrum@alsanit.pl +48 728 952 837



northern reg. polnoc@alsanit.pl +48 530 995 230



southern reg. poludnie@alsanit.pl +48 662 049 441





